Studies assessing domains pertaining to structural language in autism vary in reporting practices and approaches to assessment: A systematic review

Teresa Girolamo, ^{1,2} Lue Shen, ³ Amalia Monroe-Gulick, ⁴ Mabel L. Rice, ⁵ Inge-Marie Eigsti^{2,6}

¹School of Speech, Language, and Hearing Sciences, San Diego State University; ²Connecticut Institute for Brain and Cognitive Sciences; ³Speech, Language, and Hearing Sciences, Boston University; ⁴KU Libraries, University of Kansas; ⁵Child Language Doctoral Program, University of Kansas; ⁶Department of Psychological Sciences, University of Connecticut

In press at Autism. Citation:

Girolamo, T., Shen, L., Monroe-Gulick, A., Rice, M. L., Eigsti, I. M. Studies assessing domains pertaining to structural language in autism vary in reporting practices and approaches to assessment: A systematic review. (in press). *Autism*.

Contributor Roles Taxonomy (CRediT) Statement: TG (conceptualization, methodology, formal analysis, data curation, writing – original draft, visualization, project administration, supervision), LS (methodology, formal analysis, data curation, writing – review & editing), AMG (methodology, investigation, writing – review & editing), MLR (conceptualization, writing – review & editing, funding acquisition), IME (writing – review & editing, funding acquisition)

Conflict of Interest Statement: The authors have no conflicts of interest.

Acknowledgements: TG was supported by an American Speech-Language-Hearing Foundation Grant and University of Kansas Research Excellence Initiative Grant (Girolamo). TG and MR were supported by NIH-NIDCD T32DC000052 (Rice). TM and IME were supported by NIH-NIDCD T32DC017703 (Eigsti & Myers). LS was supported by NIH-NIDCD P50DC018006 (Kasari/Tager-Flusberg). MR was supported by NIH-NIDCD R01DC001803 (Rice). IME was supported by NIH-NIDCD R01MH112678 (Eigsti).

Corresponding author: Teresa Girolamo School of Speech, Language, and Hearing Sciences 5500 Campanile Road San Diego, CA 92182 teresa.girolamo@uconn.edu 619-594-4024

Lay Abstract

Under the DSM-5, language impairment can co-occur with autism. It is not yet clear how research defines, reports, and characterizes structural language abilities of autistic individuals eligible for school-based special education services (ages 3 to 21 years) in the U.S. In the U.S., students typically must be formally diagnosed to be eligible for services and supports. However, the quality of diagnosis is only as good as the research evidence on which diagnosis depends. To evaluate evidence quality, we examined how studies of school-age autistic individuals report assessments of language ability. This systematic review included 57 studies using English language age-referenced assessments used to measure structural language. Findings showed many differences across studies in how language abilities were measured and reported. Also, none of the studies fully reported the variables relevant to characterizing language impairment. Outcomes were similar across versions of the DSM. Findings indicate that researchers and clinicians should pay attention to reporting diagnostic and grouping criteria. Carefully interpreting research evidence is critical for ensuring that diagnostic criteria and supports are representative of and accessible to autistic individuals and relevant parties.

Abstract

Purpose: Language in autism is heterogeneous, with a significant proportion of individuals having structural language difficulties and inclusion of language impairment (LI) as a specifier under DSM-5 criteria for autism. This systematic review asked: What are the reporting patterns of variables pertaining to structural language in autism prior to and after publication of the DSM-5? What norm-referenced assessments does research use to characterize the language abilities of autistic individuals with respect to LI?

Method: This preregistered review (PROSPERO: CRD42021260394) followed PRISMA guidelines. Searches took place in September 2022 and included Linguistics and Language Behavior Abstracts, PsycINFO, PubMed, and the Directory of Open Access Journals. Search terms included three essential concepts: autism, language, and age. Two coders independently screened and evaluated articles.

Results: Searches yielded 57 qualifying studies, with mostly consistent reporting practices prior to and after the DSM-5. Studies varied in how they defined language groups and in what norm-referenced measures they used.

Discussion: Interpreting research on structural language in autism requires attention to diagnostic and grouping criteria. Although inconsistency in reporting in original studies limited this review, better understanding the available information on structural language in autistic individuals ages 3 to 21 years may support identification of language needs.

Studies assessing domains pertaining to structural language in autism vary in reporting practices and approaches to assessment: A systematic review

Despite the fact that language in autism spectrum disorder (ASD) is heterogeneous (Magiati et al., 2014) and language impairment (LI) is common in autism (Boucher, 2012; Kwok et al., 2015), limitations in knowledge about the structural language abilities of autistic individuals across the spectrum limit the ability to provide supports (Interagency Autism Coordinating Committee, 2020). LI refers to difficulties with structural language, such as morphology, syntax, and grammar (Schaeffer et al., 2023). LI in autistic and nonautistic individuals is tied to negative educational, health, occupational, and social outcomes (Johnson et al., 2010; Magiati et al., 2014). Thus, addressing structural language in autism is important to improving the quality of the evidence base informing assessment and service delivery (Russell et al., 2019; Tager-Flusberg & Kasari, 2013).

First, the inclusion of LI in the diagnostic criteria for autism has changed over time (American Psychiatric Association [APA], 1980, 1994, 2013). Second, LI can manifest differently across domains in assessment, such as receptive and expressive overall language, vocabulary, and grammar (Calder et al., 2023; Norbury et al., 2016; Tomblin et al., 1997). We note that while LI can influence the use of language for social communication, the underlying difficulties in LI involve structural language and not pragmatics (Andreou et al., 2022). This merits attention to how studies use norm-referenced assessments, which provide an outcome relative to a nationally representative sample of age peers and are commonly used to determine service eligibility in at least the United States for children ages 3 to 21 years who are eligible for special education services (hereafter, school-age; Individuals with Disabilities Education Improvement Act [IDEIA], 2004; Selin et al., 2022). Understanding heterogeneity of structural

language requires transparent reporting of approaches to measurement (Koegel et al., 2020).

Changes in the Diagnostic Criteria of Autism

Although the *Diagnostic and Statistical Manual of Mental Disorders* provides criteria to facilitate reliable diagnoses of autism (Surís et al., 2016), autism as a concept has changed over time (Rosen et al., 2021). Autism first appeared under schizophrenia in the DSM-I (APA, 1952) and DSM-II (APA, 1968). In the DSM-III, autism became an independent diagnosis, amid a pivot from etiological definitions to concrete criteria (Surís et al., 2016). DSM- III criteria specified early onset of a lack of interest in people, gross deficits in language development, peculiar speech patterns, bizarre responses to the environment, and absence of delusions as in schizophrenia (APA, 1980). Early findings documented evidence of structural LI in autism (Bartolucci et al., 1980; Howlin, 1984). The DSM-IV-TR included an early spoken language delay as a criterion in the communication domain for autistic disorder (APA, 1994, 2000). In contrast, the DSM-5 has no communication domain and does not include early language delay as a criterion in the social communication and social interaction domain for autism spectrum disorder; rather, autism includes LI as a specifier (APA, 2013). While the role of a language delay in autism is an ongoing topic of debate (Cirnigliaro et al., 2023), these changes underline a need for precision in reporting structural language benchmarked against diagnostic criteria.

Characterizing Structural Language

A second consideration in characterizing structural language in autism involves what domains to assess. To our knowledge, there are no population studies of LI in autism. However, there are population studies of LI in nonautistic youth, which have a more significant "weight of the evidence," as they draw from samples representative of the population (versus a convenience sample which may not be representative). Findings from both the autism literature and these

population studies support assessment of nonverbal intelligence (NVIQ), speech sound production, and of multiple language domains.

Nonverbal Intelligence

Speech Sound Production

Findings from autism support no one-to-one correspondence between language impairment and NVIQ, including those who are minimally speaking (Munson et al., 2008; Slušná et al., 2021) and those with language impairment (Girolamo et al., 2022). Some samples have shown a "radical dissociation" between language and NVIQ in nonverbal and minimally speaking autistic individuals (Munson et al., 2008; Slušná et al., 2021). A meta-analysis of 54 studies tracking language outcomes in autistic individuals ages 17 months to 38 years found IQ did not moderate language outcomes or language growth (Brignell et al., 2018). Some nonspeaking and minimally speaking autistic individuals have age-appropriate range NVIQ, suggesting that language impairment in autism cannot be fully explained by intellectual disability (Slušná et al., 2021).

Population studies of LI in nonautistic children also do not support a universal cooccurrence between structural language skills and NVIQ. Tomblin and colleagues (1996) used a cutoff of NVIQ \geq 87 to ascertain kindergartners with specific LI, with the cutoff indicative of the specificity of difficulties to structural language. Yet, 12% of the sample had an NVIQ below this cutoff and typical language (Rice, 2017; Tomblin et al., 1997). Norbury and colleagues (2016) examined language outcomes in children (ages 4-5) with LI, finding no difference in children whether NVIQ was within -1 *SD* or -1 to -2 *SD*. The only difference was that children with NVIQ < 70 performed lower on overall production but not the four other composite scores (Norbury et al., 2016). Thus, LI in autistic and nonautistic youth can dissociate with NVIQ.

Structural language difficulties and speech sound disorders can co-occur (Shriberg et al., 1999), and each can cause expressive disruptions in fluency (Zhang & Tomblin, 2000). Yet, the ability to produce speech sounds required for language assessment may be due to limitations in articulation, which comprise one aspect of speech sound development, or phonology; this ability is distinct from structural language skills (Dodd et al., 2018; Fey, 1982).

In 42 autistic youth ages 4 to 7 years without intellectual disability, the mean percent consonants correct on a measure of syllable repetition was nearly 92%; however, 17% showed a speech delay (Shriberg & Mabie, 2017; Shriberg et al., 2011). In population studies of LI in nonautistic youth, 5% to 8% of those with specific LI over age 9 have shown a speech delay (Shriberg et al., 1999; Tomblin et al 1997). A separate study of nonautistic youth found children with LI had lower accuracy than age peers without LI, though all had >95% consonants correct; Norbury et al., 2016). Therefore, speech sound disorder can co-occur with autism and LI.

Assessment of Structural Language Across Domains

In autism, language skills can vary by language domain. Indeed, autistic individuals (ages 6 to 21) who produce fewer than 20 or 200 spoken words show lexical and morphosyntactic variability (Butler et al., 2023). One possible factor involves the nature of assessment. Relying on tasks that draw on social communication from a neurotypical perspective may not be useful for assessing structural language in autism. For instance, autistic children perform lower on narration tasks than nonautistic peers (Baixauli et al., 2016; Geelhand et al., 2020). Third, assessing NVIQ independent of verbal IQ (VIQ) or full-scale IQ (FSIQ; which includes both NVIQ and VIQ) is important, as LI can conflate difficulties accessing structural language used in cognitive assessment with cognitive abilities. Autistic children (ages 4 to 14) score lower on VIQ versus NVIQ, with a discrepancy of nearly -1 SD in LI (Grondhuis et al., 2018). In turn, autism

studies vary in whether they use VIQ, NVIQ, or FSIQ (Russell et al., 2019).

Studies of LI in nonautistic youth have found ascertaining LI using two or more of five composite scores to be clinically useful: expressive and receptive vocabulary, expressive and receptive grammar, expressive and receptive narration, overall comprehension, and overall expression (Norbury et al., 2016; Tomblin et al., 1996). Yet, in a third population study, Calder and colleagues (2023) found that individual measures were inconsistent in their ability to identify LI. Children with LI had scores within age expectations on a norm-referenced measure of receptive vocabulary, and only some Clinical Evaluation of Language Fundamentals-3rd Ed. (CELF-3; Semel et al., 1995) subtests predicted LI: Semantic Relationships, Recalling Sentences, and Sentence Assembly (Calder et al., 2023). Altogether, findings support the use of multi-domain assessment versus relying on a single domain to profile language.

Summary

Prior studies of LI support assessment of NVIQ, speech sound production, and multi-domain language assessment in characterizing structural language (Calder et al., 2023; Norbury et al., 2016; Tomblin et al., 1997). Together with findings in autism, this approach aligns to recent calls to appreciate linguistic heterogeneity across the autism spectrum rather than forming coarse groupings of typical language, LI, or minimally speaking individuals (Schaeffer et al., 2023).

Impact of Assessment on Access to Supports

A third consideration in characterizing structural language in autism pertains to understanding the assessments studies use; this process has significant real-world implications. In the United States, assessment often serves as the point of access to supports for school-age children (Adlof & Hogan, 2019; IDEIA, 2004). Within this system, U.S.-based speech-language

pathologists report that norm-referenced assessments are frequently part of the eligibility criteria for services and that they use a cutoff on one or two assessments to determine eligibility (Selin et al., 2022). Commonly used measures include assessments of overall receptive-expressive language or vocabulary, namely the CELF (Semel et al., 2003), Preschool Language Scale-4th ed. (PLS-4; Zimmerman et al., 2003), Peabody Picture Vocabulary Test (PPVT; Dunn & Dunn, 2007), and Expressive One-Word Picture Vocabulary Test (EOWPVT; Brownell, 2000; Betz et al., 2013). Yet, studies of LI in non-autistic individuals do not consistently use validated assessments, instead relying on assessments without evidence-based cut scores that maximize diagnostic accuracy of structural language difficulties (Nitido & Plante, 2020). Understanding how research assesses structural language in autism is important for informing evidence-based practice, including assessment, that provides access to services and supports.

Post-DSM-5, the Office of Special Education and Rehabilitative Services of the United States Department of Education issued a letter identifying concerns that a growing number of autistic children are failing to receive appropriate services to address their communication needs (Musgrove, 2015). Specifically, special education programs were not providing speech-language pathology services to autistic children or including speech-language pathologists in assessment or eligibility determinations (Musgrove, 2015). This letter contrasts with pre-DSM-5 data.

Analysis of the National Longitudinal Transition Survey-2, a 10-year longitudinal study of a nationally representative sample of students with disabilities from 2000 to 2009, found 75% of autistic youth in their last year of high school received speech-language therapy or communication services (Newland et al., 2011). Since a language delay including LI is no longer an eligibility criterion for diagnosis of autism, autistic children may face reduced access to assessment and services to meet their communication needs.

The Current Study

Amid diagnostic changes in autism, it is critical to understand how studies report norm-referenced outcomes when considering the linguistic dimensions pertaining to structural language and LI. To address this gap, this systematic review aimed to characterize studies in school-age autistic individuals that used norm-referenced measures for linguistic domains pertaining to LI. We asked:

- 1. What are the patterns of reporting of variables, namely clinical diagnosis, language groups, speech sound production, overall receptive-expressive language, vocabulary, grammar, and NVIQ, relevant to LI in ASD prior to and after publication of the DSM-5?
- 2. What norm-referenced assessments does the research literature use to characterize the language abilities of autistic individuals with respect to LI?

Method

This systematic review was preregistered with PROSPERO (CRD42021260394). We followed the Preferred Reporting Items for Systematic Reviews and Meta-Analyses protocol (Page et al., 2021).

Search Procedures

The third author conducted database searches on September 20, 2022. Prior to the searches, the third author searched for existing relevant reviews and protocols to avoid redundancy: *Cochrane Database of Systematic Reviews, Campbell Systematic Reviews, JBI Evidence Synthesis*, and ProQuest PsycINFO. Next, we reviewed test searches and used key articles to determine efficacy before finalizing the search strategy. The search included the following databases: PubMed, PsycINFO, ProQuest Linguistics and Language Behavior Abstracts. To reduce publication bias and identify grey literature, the search also included the

Directory of Open Access Journals. The final search included terms related to three essential concepts without limits on language or publication year: autism, language, and age; see Appendix. Search results were uploaded into Covidence (Veritas Health Innovation, 2021), which automatically removed duplicate records. The first and second authors independently screened titles and abstracts and full texts, discussing agreements until they reached consensus.

Selection Criteria

This review included empirical studies published between 1980 (i.e., when autism became an independent diagnosis) to 2021 in English. We also included studies primarily involving evaluation of dimensions of language relevant to LI (overall expressive-receptive language, vocabulary, speech sound production, and morphosyntax) and using at least one norm-referenced assessment. Finally, this review included studies with at least one individual age 3 to 21 with a diagnosis of autism, with no exclusion of co-occurring diagnoses (e.g., fragile X syndrome). This age-range coincides with eligibility for school-based special education services, where children become eligible in the year they turn three (IDEIA, 2004). Furthermore, as studies often only included group-level data, excluding individual participants out of this age range was impossible. We also excluded studies that focused on areas other than assessment (e.g., intervention or neuroimaging) or on dimensions of language that are not structural language (e.g., pragmatics). Finally, this review excluded studies using only experimental measures, or assessments in other languages or specific variants of English (e.g., British English), as language communities differ in their use of language and norms.

Quality Review

This review appraised bias in studies reporting using one or more norm-referenced measures to evaluate structural language and related areas (e.g., speech sound production,

cognitive ability). Here we considered systematic error from the truth in the presentation of results. Because Cochrane (2022) has no risk of bias tool ready for implementation in systematic reviews of observational, non-intervention studies, we considered the quality of reporting for internal validity and completeness of reporting (Viswanathan et al., 2012). Internal validity included whether studies assessed language abilities across domains relevant to LI in autism. Completeness of reporting entailed: a) whether studies provided sufficient information about participants, including clinical diagnosis, NVIQ, and any relevant definitions for grouping, to interpret the findings, and b) whether studies selectively reported outcome measures rather than reporting all outcomes. Studies with the following characteristics received a high-quality rating:

- a. Sample size: studies with autistic participants $n \ge 20$, following estimates for power analysis for speech-language pathology (Gaeta & Brydges, 2020);
- b. Selective outcome reporting: studies providing information on all participant outcomes or stating that participants were excluded for reasons unrelated to performance (e.g., attrition). An example of selective outcome reporting is a study post-hoc excluding participants who impact results in a way the authors did not intend as outliers. Such exclusion without explanation of how results and inferences differed would bias results;
- c. Clinical diagnosis: studies providing a specific diagnostic label, such as "DSM-5 autism,"
 or a reference to the version of DSM used;
- d. Grouping: studies providing an operational definition for grouping of autistic participants (e.g., minimally speaking), when applicable. While some support moving away from such grouping (Schaeffer et al., 2023), operational definitions for groups provide precision in understanding participant characteristics (Koegel et al., 2020);

- e. NVIQ: studies providing NVIQ, and not just VIQ or FSIQ, which can yield scores nearly 1 SD lower than NVIQ in autistic individuals with LI (Grondhuis et al., 2018);
- f. Speech sound production: studies providing information about articulation and phonological abilities that confirm the ability to produce speech sounds for language assessment (Zhang & Tomblin, 2000);
- g. Overall language ability: studies providing information about overall expressivereceptive language ability. Here we considered composite scores and did not appraise studies by whether they provided domain or subtest scores;
- h. Grammar: studies providing information about grammar abilities (expressive, receptive, or both);
- Vocabulary ability: studies providing information on vocabulary abilities (expressive, receptive, or both).

Data Extraction and Synthesis

The authors analyzed studies in terms of participants, assessments, and findings. To describe the language variables reported in studies, the first author and second author extracted and synthesized data in Covidence (Veritas Health Innovation, 2021), discussing disagreements until they reached consensus. The authors extracted information on age, population, sample size, cutoff for LI, provision of information on IQ, domains of language assessed, and results. The authors also compiled information on measures of speech sound production, vocabulary, grammar, overall language, and IQ. Comparisons in reporting patterns across pre-DSM-5 (DSM-III, DSM-IV-TR) and post-DSM-5 studies used descriptive analyses (e.g., frequencies, chisquare tests of homogeneity when sample size was sufficient and Fisher's exact test when n < 5) with an *a priori* significance value of p < .05 (Blalock, 1972; Marascuilo & McSweeney, 1977).

Community Involvement


This systematic review included external reviewers varying in their relationship to autism research and practice. The research team included autistic individuals who supported the publication and dissemination of this review.

Results

Study Selection

Searches yielded 7913 results from databases; see Figure 1. After removing 2051 duplicates, screening 5862 studies' titles and abstracts led to the exclusion of 5735 studies. The remaining 127 studies were assessed for full-text eligibility, with exclusion for various reasons: published in a language other than English (n = 24), used language measures with norms other than American English (e.g., Australian or British English; n = 14), no use of norm-referenced language assessments (i.e., experimental measures only; n = 14), primary outcome other than language (e.g., neuroimaging; n = 13), insufficient information for inclusion (e.g., no inclusion of diagnostic labels; n = 2), non-observational study design (e.g., intervention; n = 1), and wrong age range (e.g., n = 2). The 57 studies that qualified for the review included 7915 autistic individuals, with sample sizes ranging from 1 to 2047 participants. However, participants were not all unique. For instance, some came from larger samples or longitudinal studies; Ellis Weismer et al., 2010, report that about one-third of participants overlapped with Luyster et al., 2007). Of all 57 studies, 36 (63%) used pre-DSM-5 criteria or were published prior to the DSM-5, with one DSM-III study, 34 DSM-IV-TR studies, and 22 DSM-5 studies.

Identification of studies via databases and registers



Quality Analysis: Reporting Practices Prior to and After the DSM-5

To address our first research question, we rated reporting of variables relevant to LI in autism pre- and post-DSM-5. For a summary of the quality analysis, see Table 1. Because ratings for pre- and post-DSM-5 studies did not differ on any criteria except clinical diagnosis, we report frequencies for the entire sample; exact frequencies are in Table 2.

Table 1.Quality Analysis of Studies Reporting Use of Age-Referenced Measures to Assess Structural Language in Autism

Reference	Ν	Reporting	Dx	Group	NVIQ	Artic/Sp	Overall	Grammar	Vocab
DSM-III/DSM-III-R									
Rapin et al. (2009)	118	Low	High	High	High	High	High	Low	High
DSM-IV/DSM-IV-TR									
Anderson et al. (2007)	98	High	High	N/A	High	Low	High	Low	Low
Bal et al. (2020)	267	High	Low	High	High	Low	High	Low	Low
Bennett et al. (2008)	64	High	High	High	High	Low	Low	High	Low

D (1 1 1 (2011)	000								
Bennett et al. (2014)	330	High	High	High	Low	Low	High	Low	Low
Botting & Conti-Ramsden (2003)	13	High	High	High	High	Low	High	High	High
Charman et al. (2003)	134	High	High	N/A	High	Low	Low	Low	High
Condouris et al. (2003)	44	High	High	High	High	Low	High	High	High
Eigsti et al. (2007)	16	High	High	High	High	Low	Low	Low	High
Eigsti & Bennetto (2009)	21	High	High	High	High	Low	Low	Low	High
Ellawadi & Ellis Weismer (2015)	105	High	High	High	High	Low	High	Low	Low
Ellis Weismer & Kover (2015)	129	High	High	High	High	Low	High	Low	High
Ellis Weismer et al. (2010)	257	High	High	N/A	High	Low	High	Low	Low
Ellis Weismer et al. (2011)	40	High	High	N/A	High	Low	Low	High	High
Gagnon et al. (2021)	2047	High	High	High	High	Low	High	Low	High
Hartley et al. (2008)	53	High	High	N/A	High	Low	High	Low	Low
Jyotishi et al. (2017)	20	High	Low	High	High	Low	High	Low	High
Kjelgaard & Tager-Flusberg (2001)	89	High	High	High	High	High	High	Low	High
Kover & Ellis-Weismer (2014)	57	High	High	N/A	High	Low	Low	Low	High
Kover et al. (2013)	49	High	Low	N/A	High	Low	Low	Low	High
Landa & Goldberg (2005)	19	High	Low	High	High	Low	Low	High	Low
Lindgren et al. (2009)	52	High	Low	High	High	Low	High	Low	High
Luyster et al. (2007)	93	High	Low	N/A	High	Low	Low	Low	High
McGregor et al. (2012)	33	High	Low	High	High	Low	High	High	High
Minshew et al. (1995)	62	High	High	High	High	Low	Low	Low	Low
Modyanova et al. (2017)	83	Low	High	High	High	High	Low	High	High
Paul et al. (2008)	37	High	High	N/A	High	Low	High	Low	High
Perovic et al. (2013)	48	High	High	High	High	Low	Low	High	High
Prescott & Ellis Weismer (2022)	126	High	High	High	High	Low	High	Low	Low
Riley et al. (2019)	24	High	High	N/A	High	Low	High	Low	Low
Roberts et al. (2004)	62	High	High	High	High	High	Low	High	High
Thurm et al. (2007)	59	High	Low	N/A	High	Low	High	Low	High
Thurm et al. (2015)	70	High	High	High	High	Low	High	Low	Low
Volden et al. (2011)	294	High	High	N/A	High	Low	High	Low	Low
Whitehouse et al. (2008)	34	High	High	High	High	High	High	High	Low
Worth & Reynolds (2008)	1	High	Low	Low	Low	Low	High	High	Low
Woynaroski et al. (2016)	87	High	High	High	Low	Low	High	Low	High
DSM-5									
Bal et al. (2016)	1470	High	Low	High	High	Low	High	Low	Low
Biller & Johnson (2020)	1	High	High	High	High	High	High	Low	High
Broome et al. (2022)	22	High	High	N/A	High	High	High	Low	High
Broome et al. (2021)	23	High	High	N/A	High	High	High	Low	High
Burton et al. (2020)	16	High	High	High	High	Low	High	High	Low
Girolamo et al. (2020)	10	High	Low	Low	High	High	High	High	Low
Girolamo & Rice (2022)	13	High	High	High	High	High	High	High	High
Haebig & Sterling (2017)	50	High	Low	N/A	High	Low	Low	Low	High
Hart & Curtin (2021)	20	Low	High	N/A	Low	Low	Low	Low	High
Huang & Finestack (2020)	15	High	Low	High	High	Low	High	High	Low
Jiménez et al. (2021)	118	High	Low	High	High	Low	Low	Low	High
Jokel et al. (2021)	21	High	High	Low	High	Low	High	Low	Low
Klusek et al. (2014)	67	High	Low	N/A	High	Low	Low	Low	High
Kover et al. (2014)	45	High	Low	N/A	High	Low	Low	High	High
Nadig & Mulligan (2017)	9	High	Low	N/A	High	Low	High	Low	Low
radig a mulligan (2017)	9	ı iigi i	LOW	1 1/ /~	ingii	LOW	riigii	LOW	LOW

Table 2.Proportions of Studies Receiving High-Quality Ratings per Criterion Pre- and Post-DSM-5

Criterion	Pre-DSM-5		Post-	DSM-5	Total		р
	(<i>n</i> =35)		(<i>n</i> =	=22)	(<i>n</i> =57)		_
	n	%	n	%	n	%	
autism sample size	31	88.6	15	68.2	46	80.7	.086
selective outcome reporting	33	94.3	22	100.0	55	96.5	.518
clinical diagnosis	27	77.1	10	45.5	37	64.9	.015
grouping* -	19	86.4	9	90.0	28	87.5	1.000
NVIQ	31	88.6	21	95.5	52	91.2	.639
articulation/speech	5	14.3	6	27.3	11	19.3	.305
overall language ability	21	60.0	15	68.2	36	63.2	.533
grammar	12	34.3	6	27.3	18	31.6	.579
vocabulary	21	60.0	13	59.1	34	59.6	.946

Note. Significant differences in bolded text. DSM-III study not reported separately, as there was one DSM-III study and 35 DSM-IV studies. Sample size, selective outcome reporting, NVIQ, articulation and speech, and grammar used Fisher's exact test due to small sample size. Clinical diagnosis, overall language ability and vocabulary used chi-square tests of homogeneity.

*Total n for grouping = 32. Pre-DSM-5 studies that used grouping criteria n = 22, and post-DSM-5 studies that used grouping criteria n = 10.

Nevill et al. (2019)	104	High	High	N/A	High	Low	High	Low	Low
Plesa-Skwerer et al. (2016)	19	High	Low	High	High	Low	High	Low	High
Reinhartsen et al. (2019)	695	High	Low	N/A	High	Low	High	Low	Low
Sterling (2018)	37	High	Low	N/A	High	High	Low	High	High
Thurman & Hoyos (2020)	25	High	Low	High	High	Low	High	Low	High

Note. Reporting = complete reporting of outcomes. Dx = reported clinical diagnostic label. Group = provided an operational definition for grouping when applicable. NVIQ = used age-referenced nonverbal intelligence measure. Artic/Sp = used age-referenced articulation/speech measure. Overall = used age-referenced overall language measure. Grammar = used age-referenced grammar measure. Vocab = used age-referenced vocabulary measure. High = autistic N ≥ 20; complete outcome reporting; provided a specific diagnostic label; provided an operational definition for grouping autistic participants; provided NVIQ; provided information about articulation and speech abilities; provided information about overall expressive-receptive language ability; provided information about grammar abilities; provided information about vocabulary abilities. Low = autistic N < 20; selective outcome reporting (e.g., excluding participants who impacted results in a way the authors did not intend as outliers); did not provide a specific diagnostic label; did not provide an operational definition for grouping autistic participants; did not provide NVIQ; did not provide information about articulation and speech abilities; did not provide information about overall expressive-receptive language ability; did not provide information about grammar abilities; did not provide information about vocabulary abilities. N/A = not applicable. DSM-III/III-R/IV/IV-TR/5 = Diagnostic and statistical manual of mental disorders-3rd/3rd-revised/4th/4th-text revision-5th edition (American Psychiatric Association, 1980, 1987, 1994, 2000, 2013). Broome et al. (2021, 2022) and Jokel et al. (2021) included participants with a DSM-4 or DSM-5 diagnosis of ASD. Minshew et al. (1995) included participants with a DSM-III-R/DSM-IV diagnosis.

Sample Size and Selective Outcome Reporting

Forty-six of 57 (81%) of studies received high-quality ratings for sample size. Of the 11 studies that received low-quality ratings, nine (82%) had samples of N < 20, and two (18%) were case studies. Nearly all studies (55 of 57, or 97%) received high-quality ratings for selective outcome reporting, though some studies may not have reported exclusion. One DSM-IV study mentioned exclusion of 14 participants who had borderline LI and did not meet selection criteria for autism with or without LI (Modyanova et al., 2017). The one DSM-III-R study excluded data from 20 of 82 children who scored at floor on language measures (Rapin et al., 2009).

Clinical Diagnosis

Most studies (37 of 57, or 65%) received high-quality ratings for diagnostic information, but the expected proportion of studies receiving high-quality ratings differed by DSM version. Pre-DSM-5 studies (27 of 35, or 77%) were more likely to receive a high-quality rating than post-DSM-5 studies (10 of 22, or 46%), p = .015. Studies also differed in the DSM versions they used to characterize participants: DSM-III-R (n = 1), DSM-III-R or DSM-IV (n = 1), DSM-IV (n = 1), DSM-IV and 9 DSM-IV-TR), and DSM-5 (n = 7); see Supplementary Table 1.

ASD. A majority of studies reported ASD as a diagnostic label (n = 36 of 57, or 63%). However, DSM-5 studies (21 of 22, or 96%) were more likely to report ASD as a diagnostic label than DSM-III or DSM-IV studies (15 of 35, or 43%), p < .001. Note that while DSM-5 studies used ASD as an umbrella diagnosis, DSM-IV studies varied in definitions of ASD. For instance, Paul and colleagues (2008) defined ASD as inclusive of autism and PDD-NOS; in contrast, Anderson and colleagues (2007) treated ASD and PDD-NOS as separate groups. Further, while all DSM-5 studies used DSM-5 criteria to confirm diagnosis, six (27%) reported DSM-IV diagnoses now included under ASD: Asperger syndrome (n = 2), autistic disorder (n = 1)

1), and PDD-NOS (n = 4). These differences in reporting impact the consistency of reporting participant characteristics across studies.

ASD plus Co-occurring Genetic Conditions. Few studies reported ASD plus co-occurring genetic conditions regardless of pre- or post-DSM-5 status (n = 4, or 7%). No pre-DSM-5 study reported such diagnoses versus four DSM-5 studies (18%) that reported ASD plus either fragile X syndrome (n = 3) or "chromosomal abnormalities" (n = 1), p = .019. Though further discussion is beyond the scope of this report, the recency of genetic testing and creation of a fragile X participant database may contribute to this difference (Sherman et al., 2017).

Autistic Disorder. Few studies reported autistic disorder. Eight of 35 (23%) pre-DSM-5 studies reported autistic disorder compared to one of 22 (5%) post-DSM-5 studies; this difference was not significant. While autistic disorder is not a DSM-5 diagnosis, some DSM-5 studies analyzed data from databases with data collected prior to the DSM-5. In turn, in studies using DSM-III-R criteria, autistic disorder would be the only possible diagnosis (e.g., Minshew et al., 1995; Rapin et al., 1995). Appreciating these differences in how samples were originally ascertained is relevant for understanding who comprises the evidence base.

Asperger syndrome. Like autistic disorder, few studies reported Asperger syndrome, a diagnosis that only existed in the DSM-IV-TR. Four of 35 pre-DSM-5 studies (11%; all DSM-IV studies) included Asperger syndrome compared to two DSM-5 studies (9%). This difference was not significant. Studies varied in how they operationalized this term. While acknowledging that DSM-IV criteria stated a child with Asperger syndrome who met criteria for autism would receive a diagnosis of autism, Bennett and colleagues (2008) differentiated Asperger syndrome and "high-functioning autism" on the basis of having an early, significant language delay. In general, pre-DSM-5 studies likely assumed that individuals with Asperger syndrome would have

age-appropriate and unimpaired language abilities.

Autism. Pre-DSM-5 studies were more likely than DSM-5 studies to report autism as a diagnostic label, with the caveat that studies differed in their use of the term. For instance, autism may be an umbrella term or refer to a specific diagnosis, such as autistic disorder (autism) in the DSM-IV. While no DSM-III-R study referred to autism, 14 DSM-IV studies (40%) did compared to 2 of 22 (9%) DSM-5 study; this difference was statistically significant, p = .011. Many studies used research definitions and instruments that refer to "autism" (see Supplementary Table 1) to qualify participants. Yet, they were not uniform in clearly stating whether autism was tied to a specific instrument, clinical cutoff, or detailed evaluation.

PDD-NOS. Studies did not differ in rates of reported inclusion of PDD-NOS (n = 13, or 23%). Nine of 35 DSM-IV studies (26%) reported PDD-NOS compared to four of 22 (18%) DSM-5 studies; this difference was not significant.

Summary. Differences in diagnostic labels paralleled changes in the DSM, from autistic disorder in the DSM-III-R study to autistic disorder and related diagnoses in DSM-IV studies to ASD in DSM-5 studies. Transparency in reporting diagnostic labels is key for enhancing the accessibility of research findings.

Grouping

We analyzed grouping criteria relevant to language. Of the 32 studies that used grouping criteria, 28 (88%) received a high-quality rating. Studies focused on four groups with no differences in the expected proportion of studies per group: autism without further specifiers (n = 28, or 49%), autism plus language impairment (n = 14, or 25%), "high functioning autism" (n = 6, or 11%), and minimally speaking (n = 5, or 9%); see Table 3 for frequencies and Supplementary Table 2 for details.

Table 3.Frequencies of Diagnostic Labels, Groups, Cognitive Abilities, and Language Domains Assessed

	Pre-DSM-5 (<i>n</i> =35)		Post-DSM-5 (<i>n</i> =22)		total (<i>n</i> =57)		p
	n	%	n	%	n	%	
Diagnostic Labels							
ASD	15	42.9	21	95.5	36	63.2	<.001
ASD + genetic diagnoses	0	0.0	4	18.2	4	7.0	.019
Asperger syndrome	4	11.4	2	9.1	6	10.5	1.000
autism	14	40.0	2	9.1	16	28.1	.011
autistic disorder	8	22.9	1	4.5	9	15.8	.132
PDD-NOS	9	25.7	4	18.2	13	22.8	.509
Grouping							
Autism - no specifiers	18	51.4	10	45.5	28	49.1	.661
Autism + language impairment	10	28.6	4	18.2	14	24.6	.375
"High functioning" autism	5	14.3	1	4.5	6	10.5	.389
Minimally speaking	2	5.7	3	13.6	5	8.8	.364
Cognitive Ability							
Nonverbal	30	85.7	19	86.4	49	86.0	1.000
Verbal	11	31.4	2	9.1	13	22.8	.050
Full Scale/Overall	10	28.6	1	4.5	11	19.3	.037
Language Domains							
Articulation/Speech	5	14.3	7	31.8	12	21.1	.181
Expressive Grammar	7	20.0	5	22.7	12	21.1	1.000
Receptive Grammar	6	17.1	4	18.2	10	17.5	1.000
Overall Receptive	19	54.3	16	72.7	35	61.4	.164
Overall Expressive	21	60.0	14	63.6	35	61.4	.784
Receptive Vocabulary	18	51.4	11	50.0	29	50.9	.916
Expressive Vocabulary	15	42.9	12	54.5	27	47.4	.390

Note. Significant differences in bolded text. Full scale/overall = verbal plus nonverbal together. ASD + genetic diagnoses, Asperger syndrome, autistic disorder, "high functioning" autism, minimally speaking, nonverbal cognitive ability, full scale/overall cognitive ability, articulation/speech, expressive grammar, and receptive grammar used Fisher's exact test due to small sample size. ASD, Autism, PDD-NOS, autism – no specifiers, autism + language impairment, verbal cognitive ability, overall receptive, overall expressive, receptive vocabulary, and expressive vocabulary used chi-square tests of homogeneity.

Autism. Most studies focused on language in autism broadly (n = 28, or 49%). These

studies included 18 pre-DSM-5 studies (one DSM-III-R, 17 DSM-IV; 51%) and 10 DSM-5 studies (46%); this difference was not significant. Though these studies did not use specifiers, some used grouping criteria to profile language in individuals ages 3 to 18, including one DSM-III-R study, four DSM-IV studies, and one DSM-5 study.

Pre-DSM-5 studies typically grouped participants to characterize developmental trajectories. The one qualifying DSM-III-R study assessed multiple domains of language and used these assessments to group participants by language profiles; however, the study did not operationally define each of the language profiles: mixed receptive-expressive language disorders, higher-order language processing disorders, and expressive phonology with or without grammar disorders (Rapin et al., 2009). Two DSM-IV studies grouped participants on the basis of early language and communicative regression (Gagnon et al., 2021; Prescott & Ellis Weismer, 2022), and an additional two grouped participants by language level: (a) low language, or being administered ADOS Module 1 (Lord et al., 2000), and an overall receptive-expressive language standard score of 50 or below (Ellis Weismer & Kover, 2015); and (b) spoken language benchmarks in children using age-equivalent scores on an overall receptive-expressive language assessment of less than 15 months for prelinguistic, 15 to 23 months for first words, 24 to 35 months for word combinations, and over 35 months for sentences (Ellawadi & Ellis Weismer, 2015). The one DSM-5 study that grouped participants defined "high verbal" as within -1 SD or higher and "mid-verbal" as -1 SD or lower on an expressive language measure (Jyotishi et al., 2017). Overall, only some of these definitions focus on structural language.

Autism Plus Language Impairment. One quarter of studies explicitly examined the co-occurrence of LI and autism, with no significant differences by DSM version: 10 (29%) DSM-IV studies and four (18%) DSM-5 studies. Studies used 10 different definitions and cutoffs that

typically spanned -1 to -2 SD on one or more language measures in individuals ages 4 to 21.

DSM-IV studies used seven different definitions of LI, with two using a single measure or subtests from one domain: receptive vocabulary at -2 SD in individuals (Roberts et al., 2004) or -1 SD on sentence production and sentence repetition subtests (McGregor et al., 2012). Other definitions used a cutoff of -2 SD on a receptive vocabulary or an overall receptive-expressive language (Kjelgaard & Tager-Flusberg, 2001). Still other definitions referenced multiple specific language domains: (a) <10th percentile on at least two measures of receptive grammar, receptive vocabulary, and expressive vocabulary using a subtest for VIQ from a brief intelligence test (Modyanova et al., 2017; Perovic et al., 2013); (b) <10th percentile on at least two measures of receptive grammar, narration, subtests for sight word and phonemic decoding, overall communication, nonword repetition, and sentence repetition (Whitehouse et al., 2008); (c) expressive vocabulary <10th percentile and receptive grammar <50th percentile (Botting & Conti-Ramsden, 2003); and (d) history of a language delay and -1 SD on an overall receptiveexpressive language or nonword repetition plus VIQ over 50 (Lindgren et al., 2009). Amid these varying definitions, some studies used a minimum IQ for group comparisons (Botting & Conti-Ramsden, 2003; McGregor et al., 2012; Whitehouse et al., 2008) or treated IQ < 70 as mutually exclusive with LI (Bennett et al., 2008).

DSM-5 studies also tended to define LI using multiple assessments. One study used a cutoff of 95 or below on a norm-referenced expressive grammar test shown to have good sensitivity to LI and NVIQ of at least 70 (Huang & Finestack, 2020). All other DSM-5 definitions included multiple domains: (a) NVIQ of at least 70 plus a standard score at -1.5 *SD* on an overall expressive-receptive language test (Bennett et al., 2014), and (b) -1.25 *SD* on at least two measures of overall language, receptive vocabulary, expressive vocabulary, grammar,

and nonword repetition (Girolamo & Rice, 2022). In all, these 10 definitions of LI aligned to studies of LI in non-autistic individuals, with about half restricting LI to NVIQ of >70.

"High Functioning" Autism. Six studies examined language in "high functioning" autism ("HFA"); the quotes refer to use of this term in the original reports. Five DSM-IV (14%) studies and one DSM-5 study (5%) reported "HFA," which did not significantly differ. These studies used five different definitions involving IQ in individuals ages 7 to over 18.

Two DSM-IV studies defined "HFA" that included language domains relevant to LI: a) NVIQ of at least 68 or 70 plus an average within -1.5 *SD* on expressive and receptive grammar subtests from an overall receptive-expressive language assessment (Bennett et al., 2008); and b) FSIQ, VIQ, and a receptive vocabulary standard score within -1 *SD* (Eigsti et al., 2009). Other definitions used FSIQ but not language measures: (a) FSIQ over 80 (Landa & Goldberg, 2005), and (b) an early language delay plus VIQ and FSIQ > 70 plus at least a second-grade reading, spelling, and arithmetic level (Minshew et al., 1995). Thus, these pre-DSM-5 definitions of "HFA" mostly considered verbal and nonverbal abilities together.

The one DSM-5 study used a similar approach as in DSM-IV studies to define "HFA": FSIQ of at least 85 and an age equivalent of at least 48 months on a parent report measure of expressive language (Barton et al., 2020). In sum, pre- and post-DSM-5 definitions considered language and cognition together. Using broad measures of language and cognition as proxies for overall abilities does not reflect the full heterogeneity of abilities and unmet needs of individuals across the autism spectrum (Grondhuis et al., 2018; Waizbard-Bartov et al., 2023).

Minimally Speaking. Five (9%) studies focused on minimally speaking autistic individuals and used nine different definitions in individuals ages 2 to 21; one study accounted for five of these definitions (Bal et al., 2016). There were no statistically significant differences

in the expected proportion of pre-DSM-5 (n = 2) and (n = 3) DSM-5 studies focusing on this population. This discrepancy in definitions is consistent with prior work (Koegel et al., 2020). Here, we focus on the aspects of language relevant to LI, particularly with regard to vocabulary.

DSM-IV studies used different operational definitions of minimally speaking.

Woynaroski and colleagues (2016) used a continuous variable of 20 words or less on the MacArthur-Bates Communicative Developmental Inventories (CDI) Words and Gestures checklist (Fenson et al., 2003) plus no more than five different word roots produced during a 15-minute language sample in children who qualified for a diagnosis of ASD ages 2 to 4. Another definition used a categorical approach paired with direct observation, or a rating corresponding to no speech, single words, or occasional phrases on Autism Diagnostic Observation Schedule (ADOS) item A1, or "Overall level of non-echoed spoken language" (Lord et al., 2000; Thurm et al., 2015).

DSM-5 studies also defined minimally speaking using parent report and categorical criteria. These definitions included no use of phrase speech on a daily basis or parent report of fewer than 30 spoken words or phrases (Plesa Skwerer et al., 2016), as well as comparison of minimally speaking status across five instruments: (a) being administered ADOS Module 1 (Bal et al., 2016, 2020; Lord et al., 2000); (b) parent estimate of 25 spoken words or less; (c) expressive language age equivalent of below 18 months per parent report; (d) no functional three-word phrases daily per item 30 of the Autism Diagnostic Interview-Revised (ADI-R; Rutter et al., 2003b), and (e) no use of phrases or sentences per item one of the Social Communication Questionnaire (Bal et al., 2016; Rutter et al., 2003a). Only Biller and Johnson (2020) referenced mental age, defining minimally speaking as parent estimate of 25 spoken words or less and a nonverbal mental age of at least 12 months. In all, it is unclear to what extent

such categorical criteria might collapse variability within the minimally speaking population (Butler et al., 2023).

Summary. Overall, pre-DSM-5 and DSM-5 studies were consistent in the broad domains used to define groups: spoken language for minimally speaking, structural language for LI, and FSIQ with or without language measures for "HFA." Yet, because the exact definitions differed, the ability to make direct comparisons across studies is limited.

Inclusion of Measures of Nonverbal Cognitive Ability

Most studies received high-quality ratings for using nonverbal cognitive ability (91%) to characterize participants, with no differences by pre-DSM-5 or DSM-5 status; see Table 2, Table 3, and Supplementary Table 3. Some studies reported more than one type of cognitive measure and did not differ by DSM status in reporting of nonverbal (n = 49, or 86%) or verbal cognitive ability (n = 13, or 23%). There were differences by DSM status, however, in the expected proportion of studies reporting full-scale measures of cognitive ability. Ten (29%) DSM-IV studies versus one (5%) DSM-5 study reported full-scale measures of cognitive ability, p = .037. In all, findings indicate a tendency of studies to align to best practices for use of IQ in autism research (Grondhuis et al., 2018).

Use of Measures of Speech Sound Production, Overall Language, Grammar, and Vocabulary

A majority of studies received high-quality ratings for overall language (63%) and vocabulary (60%), but they were unlikely to report measures of speech sound production (12 of 57, 21%) or specific information on grammar (32%); see Table 3 and Supplementary Table 4. In addition, few studies reported measures of expressive (n = 7, or 20%) or receptive grammar (n = 6, or 17%), or expressive vocabulary (n = 27, or 47%). In contrast, studies were likely to report overall receptive (n = 35, or 61%) and expressive language (n = 35, or 61%), as well as receptive

vocabulary (n = 29, or 51%). While many studies used norm-referenced measures of overall receptive-expressive language, some studies used it as an outcome and did not report actual values, and only some reported specific subtests with information on grammar (e.g., Burton et al., 2020; Worth & Reynolds, 2008).

Summary

Overall, there were nearly no differences in the reporting practices of studies by pre- or post-DSM-5 status. While this analysis does not evaluate the overall quality of study design, inconsistency in reporting of clinical diagnosis and definitions of language groups prevent more fully understanding participant characteristics.

Use of Norm-referenced Assessments Pre-DSM and DSM-5 Studies

In our second research question, we examined assessments in studies by DSM-5 status. Given that assessments differ in their sensitivity to structural language (Calder et al., 2023) and the heterogeneity of LI across IQ (Norbury et al., 2016), we examined cognitive assessments and language assessments by domain; see Supplementary Table 4 and Figures 1 and 2.

Cognitive Abilities. Studies varied in the cognitive measures they used. The most common measure was Mullen Scales of Early Learning (Mullen, 1995; n = 19 of 57, or 33%; 11 pre- and 8 post-DSM-5 studies), followed by a version of the Wechsler Intelligence Scales (n = 14, or 25%): Wechsler Intelligence Scales for Children (Wechsler, 1974, 1991, 2003, 2014; n = 11; 9 pre- and 2 post-DSM-5 studies) or Wechsler Adult Intelligence Scales (Wechsler, 1981, 1997; n = 3; all pre-DSM-5). These assessments benchmark performance against time and require fine motor skills, which precludes accessibility for all autistic students (e.g., Kasari et al., 2013). The third most common measure was the Differential Abilities Scales (Elliott, 1990, 2007; n = 9, or 16%; 10 pre- and 2 post-DSM-5 studies). Eleven studies (19%) reported age

equivalent scores or proxies for mental age (n = 6 pre- and 5 post-DSM-5 studies), which is common when standard scores are unavailable; eight of these studies examined language in early childhood (i.e., upper M age = 5 years).

Speech Sound Production. In studies reporting measures of articulation and phonology, some limited assessment to the speech errors that confound pronunciation of finiteness-marking in English with finiteness-marking and used the Test of Early Grammatical Impairment phonological probe (Rice & Wexler, 2001; n = 1 pre- and 3 post-DSM-5 studies). In this case, studies did not report outcomes other than pass/fail rates, which is the outcome of the probe. Norm-referenced measures that assess articulation and phonology more comprehensively, such as the Goldman Fristoe Test of Articulation (Goldman & Fristoe, 1986; n = 2), or speech motor issues, such as the NEPSY oromotor test (Korkman et al., 1988; n = 1) and Voice Motor Production Assessment for Children (Hayden & Square, 1999; n = 1), were less common.

Overall Language. Common measures of receptive-overall language included direct behavioral assessments (versus parent report), such as the Preschool Language Scales (Zimmerman et al., 2002, 2011; n = 9, or 16%; 5 pre- and 4 post-DSM-5 studies) and the CELF (Semel et al., 1995, 2003; Wiig et al., 1992, 2013; Zimmerman et al., 2002, 2011; n = 14, or 25%). Because these assessments are not designed for all ages or profiles, other common measures, such as for minimally speaking individuals, were more general measures of development. These included the Vineland Adaptive Behavior Scales (Sparrow et al., 2005, 2016; n = 12, or 21%; 4 pre- and 8 post-DSM-5 studies), which is a parent report, and the Mullen Scales of Early Learning (Mullen, 1995; n = 11, or 19%; 6 pre- and 5 post-DSM-5 studies).

Receptive and Expressive Vocabulary. Direct behavioral assessments of vocabulary frequently included a version of the Peabody Picture Vocabulary Test (Dunn, 2019; Dunn &

Dunn, 1981, 1997, 2007) for receptive vocabulary (n = 20, or 35%; 14 pre- and 6 post-DSM-5 studies) and the Expressive Vocabulary Test (Williams, 1997, 2007, 2019; n = 9, or 16%; 4 pre- and 5 post-DSM-5 studies). Some studies used an indirect measure of vocabulary using words understood (n = 5 or 9%; 3 pre- and 2 post-DSM-5 studies) or words produced (n = 11, or 19%; 5 pre- and 6 post-DSM-5 studies) per parent report on the CDI (Fenson et al., 2007).

Grammar. While most studies used a measure of overall language, which includes grammar, few studies used a norm-referenced grammar measure or reported grammar-specific information. Here, measures included the Test of Receptive Grammar (Bishop, 1982, 2003b, 2005; n = 5, or 9%; all pre-DSM-5 studies) and the Test of Early Grammatical Impairment (Rice & Wexler, 2001; n = 5, or 9%; 2 pre- and 3 post-DSM-5 studies). Less common was indirect assessment via parent report: the Children's Communication Checklist (Bishop, 1998, 2003a; n = 2) and grammatical complexity items from the CDI (Fenson et al., 2007; n = 1).

Summary

Overall, pre-DSM-5 and DSM-5 studies mostly did not vary in their reporting practices of criteria relevant to structural language in autism. Studies varied more in how they defined groups of participants in terms of clinical diagnosis, language profiles, as well as in reporting of norm-referenced assessment outcomes across language domains and cognitive abilities.

Discussion

This systematic review identified differences in reporting of information relevant to characterizing structural language in studies of language in autism using one or more norm-referenced assessments in school-aged individuals. While previous reviews focused on empirical findings on structural language in autism (Andreou et al., 2022), this review underlines the importance of appreciating consistency in reporting of approaches to assessment.

Variation in Reporting Practices

In this review, no study received high-quality ratings across all criteria. While not representative of the quality of study design, these ratings indicate that the approach to characterizing structural language has been piecemeal – both heterogeneous and incomplete. Effectively, this limits the ability to understand sample characteristics. Reporting in terms of exclusion and grouping, as well as diagnostic labels, also has implications for understanding linguistic heterogeneity in autism.

First, few studies reported exclusion of participants, and when they did, it was on the basis of participants showing heterogeneous language abilities versus ones that aligned to grouping criteria. In excluding about one-quarter of 82 participants who scored at floor on norm-referenced assessments, Rapin and colleagues (2009) did not report the reason for their performance: inaccessibility, noncompliance, or some other reason. Modyanova and colleagues (2017) similarly excluded 14 of 97 autistic participants who had borderline LI, did not meet criteria for the LI or non-LI group, and were too few in number compared to other groups to create a third group. While appropriate for these individual group designs, such exclusion is consistent with broader trends in autism research. At a systemic level, there is a tendency to focus on groups differentiated by levels of spoken language and structural LI, which perpetuates the masking of linguistic heterogeneity in autism (Schaeffer et al., 2023).

Further, 65% of studies received high-quality ratings for reporting an exact diagnostic label yet differently operationalized the same label. For example, DSM-IV studies varied in whether they included PDD-NOS under ASD (e.g., Anderson et al., 2007; Paul et al., 2008). While many studies independently confirm diagnosis (e.g., with the ADOS, Lord et al., 2000; see Supplementary Table 1), being clear about the exact source of diagnostic labels is important. In

this review, 27% of DSM-5 studies that analyzed data from databases, longitudinal studies, and participants who had originally received a DSM-IV diagnosis both independently confirmed diagnosis using DSM-5 criteria and listed the original diagnoses of participants. Providing precise diagnostic information is necessary to understand whether participants were ascertained on the basis of having a language delay, and in turn, how phenotypic variability relates to neurological differences (e.g., autistic or nonautistic with or without LI; Cirnigliaro et al., 2023).

Variation in Assessments

As for assessments, findings, which primarily came from United States-based studies, mimicked clinical practice approaches in the United States (Betz et al., 2013). Studies were the most likely to use norm-referenced assessments for overall receptive-expressive language ability (63%) and vocabulary (60%), coinciding with clinician report of most commonly using measures of overall language and vocabulary in practice (Betz et al., 2013). The most commonly used language measures were the: 1) CELF (25% of studies here versus 67% of clinicians using the CELF-4 in practice at least sometimes in Betz et al., 2013; Semel et al., 1995, 2003; Wiig et al., 1992, 2013; Zimmerman et al., 2002, 2011); and 2) Preschool Language Scales (16% of studies here versus 50% of clinicians using the PLS-4 in practice at least sometimes in Betz et al., 2013; Zimmerman et al., 2002, 2011).

In contrast, few studies in this review reported subtests providing information on specific linguistic domains like grammar (which 32% of studies reported). Recall that Calder and colleagues (2023) found that a norm-referenced receptive vocabulary measure overestimated the abilities of nonautistic children with LI and that only some subtests of the Clinical Evaluation of Language Fundamentals-3 (CELF-3; Semel et al., 1995) predicted LI status. The authors used a cut point of -1.5 *SD* on the CELF-3 (Semel et al., 1995) derived from their population mean, as

this test was not normed on Australian children and was published nearly 30 years ago. While every study cannot determine its own population mean, these methods underline the importance of precision in reporting assessments, including interpretation and use. Here, examining the clinical validity of measures was beyond the scope of this review (Nitido & Plante, 2020). Yet, documenting how these measures function across various samples of autistic individuals is crucial to enhancing the quality of the evidence base informing best practices in assessment.

Recommendations for Reporting

Given variability in reporting and assessments of studies in this review, one question is how to report information on structural language in autism research. Here, we are guided by real-world implications for autistic individuals. Through our experiences with autistic individuals in research and on our research team, having access to resources to reach their goals is a priority. Access depends on autistic individuals and relevant parties (previously called "stakeholders") having information about norm-referenced language assessments, including how and whether they are meaningful to them. In the real world, autistic youth face disparities in accessing and receiving speech-language services (Taylor and Henninger, 2015). Research may contribute to this disparity, as insufficient transparency in reporting hinders understanding who is and is not included in the evidence base informing development of evidence-based practices, supports, and our understanding of autism. Per Adlof and Hogan (2019), without assessment of all relevant areas of language, it is impossible to holistically understand language.

We call for replicable reporting that allows for full evaluation of linguistic heterogeneity. In a review on definitions of nonverbal and minimally speaking autistic children, Koegel and colleagues (2020) identified several key needs for quality reporting in future intervention studies, including: (a) clearly identifying participant language profiles using systematic assessment, (b)

use of norm-referenced receptive-expressive vocabulary and language tests when possible (as some assessments do not have adaptations for individuals who do not use spoken language) along with careful interpretation of the validity of the findings, (c) inclusion of both verbal and nonverbal cognitive ability. We realize that including heterogeneity in studies of structural language in autism when standardized assessments are not developed for nonspeaking or minimally speaking individuals presents unique considerations. Workable solutions might include precisely stating what assessments were empirically shown to be accessible or not to an individual (versus assuming accessibility), using standardized assessments in accessible formats (e.g., touch screen for receptive vocabulary; Plesa Skwerer et al., 2016), and developing more broadly accessible standardized measures, with the idea that measures can be replicable and harmonized across studies versus assuming there is one idealized norm for spoken language development. In addition, while every study clearly did not aim to comprehensively assess the domains of structural language pertaining to LI, studies might consider the following as a start.

Following the spirit of Koegel and colleagues (2020), studies should precisely characterize participants. We take this to entail reporting clear diagnostic information, language subtest outcomes (versus only summary scores), information on when data was collected, and information on to what extent the test norming sample was similar to participants; much of this information aligns to current best practices for reporting. Overall, precision in reporting original work comprises one part of transparency in research reporting. Providing this information is crucial for facilitating understanding of research findings and has real-world relevance for consumers of research within and beyond the ivory tower.

Limitations

This systematic review had several limitations. First, the search was limited to records in

English and outcomes using mostly verbal norm-referenced assessments in English, with no specific variants of English. This exclusion prevents a broader understanding of LI in autistic individuals. Second, our search may have overlooked autistic participants, who, in earlier studies, may have had other diagnoses (e.g., "mental retardation"; Croen et al., 2002). Searches did not include education-focused databases such as ERIC. However, with the preliminary test searches used to develop our strategy, benchmark articles that were not found in PubMed or PsycInfo were found in Linguistic and Language Behavior Abstracts (LLBA). This indicated a potential for expanding the search results, because of the likelihood of more overlap with an education-specific database. Third, focusing on studies that primarily looked at language as an outcome using norm-referenced assessment, versus experimental measures or interventions, may have resulted in overlooking studies that used norm-referenced assessments in the target populations. Yet, evaluating assessment of structural language in these studies would not have been feasible, as they each have different requirements for quality analysis that extend beyond this review. Last, while the search allowed for flagging reports with mentions of "language," it is impossible to estimate the number of papers on autism post-DSM-5 without any information about language.

Future Research

Our findings highlight directions for further work. Though studies mostly did not differ by DSM version, including reporting practices and frequency of assessments, there is a need to better understand how these approaches to assessing structural language in research align to actual clinical practice. Specific areas in need of clarification are to what extent these approaches are inclusive of the diverse autistic population in terms of test norming (Nitido & Plante, 2020). Further, understanding to what extent interpretation and use of these assessments is relevant to

autistic individuals is important. Though beyond the scope of this review, future work should also examine whether autism research post-DSM-5 is as likely to report information on participant language abilities, with the goal of providing advocacy for individuals who may want language supports; this work is underway. Last, it is a question how studies cite structural language in autism studies that use norm-referenced assessments, as that shapes our understanding of autism. For example, Russell and colleagues (2019) found 91% of 187 publications citing original autism studies treated original study findings as being broadly applicable to all autistic individuals, even though 94% of these original studies did not include autistic individuals with intellectual disability (who comprise a significant proportion of the autistic population, with estimates ranging from 38% to 50%; Charman et al., 2011; Loomes et al. 2017; Maenner et al., 2023). There are many more future directions, but these next steps will help strengthen the evidence base and its relevance to autistic individuals.

Conclusion

In documenting reporting practices prior to and post-DSM-5, this review advocates for greater detail and clarity in reporting of diagnostic labels and language assessment outcomes. Together with exclusion of racially and ethnically minoritized autistic individuals in research (Girolamo et al., 2023), there is a need to critically evaluate findings on language in autistic individuals across the spectrum, lifespan, and walks of life.

References

* = study included in review.

Adlof, S. M., & Hogan, T. P. (2019). If we don't look, we won't see: Measuring language development to inform literacy instruction. *Policy Insights from the Behavioral and Brain Sciences*, 6(2), 210-217. https://doi.org/10.1177/2372732219839075

- American Psychiatric Association. (1952). *Diagnostic and Statistical Manual: Mental Disorders*. 1st ed. Author.
- American Psychiatric Association. (1968). *Diagnostic and Statistical Manual of Mental Disorders*. 2nd ed. Author.
- American Psychiatric Association. (1980). *Diagnostic and statistical manual of mental disorders: DSM-III* (3rd ed.). Author.
- American Psychiatric Association. (1994). *Diagnostic and statistical manual of mental disorders: DSM-IV* (4th ed.). Author.
- American Psychiatric Association. (1994). *Diagnostic and statistical manual of mental disorders: DSM-IV-TR* (4th ed.). Author. *Text revision*.
- American Psychiatric Association. (2013). *Diagnostic and statistical manual of mental disorders*: DSM-5 (5th ed.). Author.
- *Anderson, D. K., Lord, C., Risi, S., DiLavore, P. S., Shulman, C., Thurm, A., Welch, K., & Pickles, A. (2007). Patterns of growth in verbal abilities among children with autism spectrum disorder. *Journal of Consulting and Clinical Psychology*, 75(4), 594. https://doi.org/10.1037/0022-006X.75.4.594
- Andreou, G., Lymperopoulou, V., & Aslanoglou, V. (2022). Developmental Language Disorder (DLD) and autism spectrum disorder (ASD): similarities in pragmatic language abilities. A systematic review. *International Journal of Developmental Disabilities*, 1-15. https://doi.org/10.1080/20473869.2022.2132669
- Baixauli, I., Colomer, C., Roselló, B., & Miranda, A. (2016). Narratives of children with high-functioning autism spectrum disorder: A meta-analysis. *Research in Developmental Disabilities*, 59, 234-254. https://doi.org/10.1016/j.ridd.2016.09.007

- *Bal, V. H., Fok, M., Lord, C., Smith, I. M., Mirenda, P., Szatmari, P., Vaillancourt, T., Volden, J., Waddell, C., & Zwaigenbaum, L. (2020). Predictors of longer-term development of expressive language in two independent longitudinal cohorts of language-delayed preschoolers with autism spectrum disorder. *Journal of Child Psychology and Psychiatry*, 61(7), 826-835. https://doi.org/10.1111/jcpp.13117
- *Bal, V. H., Katz, T., Bishop, S. L., & Krasileva, K. (2016). Understanding definitions of minimally verbal across instruments: Evidence for subgroups within minimally verbal children and adolescents with autism spectrum disorder. *Journal of Child Psychology and Psychiatry*, *57*(12), 1424-1433. https://doi.org/10.1111/jcpp.12609
- *Barbaro, J., & Dissanayake, C. (2012). Developmental profiles of infants and toddlers with autism spectrum disorders identified prospectively in a community-based setting. *Journal of Autism and Developmental Disorders*, 42(9), 1939-1948.

 https://doi.org/10.1007/s10803-012-1441-z
- Bartolucci, G., Pierce, S. J., & Streiner, D. (1980). Cross-sectional studies of grammatical morphemes in autistic and mentally retarded children. *Journal of Autism and Developmental Disorders*, *10*(1), 39-50. https://doi.org/10.1007/BF02408431
- *Bennett, T., Szatmari, P., Bryson, S., Volden, J., Zwaigenbaum, L., Vaccarella, L., Duku, E., & Boyle, M. (2008). Differentiating autism and Asperger syndrome on the basis of language delay or impairment. *Journal of Autism and Developmental Disorders*, *38*(4), 616-625. https://doi.org/https://doi.org/10.1007/s10803-007-0428-7
- *Bennett, T., Szatmari, P., Georgiades, K., Hanna, S., Janus, M., Georgiades, S., Duku, E., Bryson, S., Fombonne, E., & Smith, I. (2014). Language impairment and early social competence in preschoolers with autism spectrum disorders: A comparison of DSM-5

- profiles. *Journal of Autism and Developmental Disorders*,, *44*(11), 2797-2808. https://doi.org/10.1007/s10803-014-2138-2
- Betz, S. K., Eickhoff, J. R., & Sullivan, S. F. (2013). Factors influencing the selection of standardized tests for the diagnosis of specific language impairment. *Language, Speech,* and Hearing Services in Schools, 44(2), 133-146. https://doi.org/https://doi.org/10.1044/0161-1461(2012/12-0093)
- *Biller, M. F., & Johnson, C. J. (2020). Examining useful spoken language in a minimally verbal child with autism spectrum disorder: A descriptive clinical single-case study. *American Journal of Speech-Language Pathology*, 29(3), 1361-1375. https://doi.org/10.1044/2020_AJSLP-19-00085
- Bishop, D. V. M. (1982). Test for Reception of Grammar. University of Manchester.
- Bishop, D. V. (1998). Development of the Children's Communication Checklist (CCC): A method for assessing qualitative aspects of communicative impairment in children. *The Journal of Child Psychology and Psychiatry and Allied Disciplines*, *39*(6), 879-891. https://doi.org/10.1017/S0021963098002832
- Bishop, D. V. (2003a). The Children's Communication Checklist-Second Edition. Harcourt.
- Bishop, D. V. M. (2003b). Test for Reception of Grammar-Second Edition. Harcourt.
- Bishop, D. V. M. (2005). Test for Reception of Grammar: Electronic. Harcourt.
- Blalock, H. (1972). Social statistics. McGraw Hill.
- *Botting, N., & Conti-Ramsden, G. (2003). Autism, primary pragmatic difficulties, and specific language impairment: can we distinguish them using psycholinguistic markers?

 *Developmental Medicine & Child Neurology, 45(8), 515-524.

 https://doi.org/10.1111/j.1469-8749.2003.tb00951.x

- Boucher, J. (2012). Research review: Structural language in autistic spectrum disorder—characteristics and causes. *Journal of Child Psychology and Psychiatry*, *53*(3), 219-233. https://doi.org/10.1111/j.1469-7610.2011.02508.x
- Brignell, A., Morgan, A. T., Woolfenden, S., Klopper, F., May, T., Sarkozy, V., & Williams, K. (2018). A systematic review and meta-analysis of the prognosis of language outcomes for individuals with autism spectrum disorder. *Autism & Developmental Language Impairments*, 3, 2396941518767610. https://doi.org/10.1177/2396941518767610
- *Broome, K., McCabe, P., Docking, K., Doble, M., & Carrigg, B. (2021). Speech abilities in a heterogeneous group of children with autism. *Journal of Speech, Language, and Hearing Research*, 64(12), 4599-4613. https://doi.org/10.1044/2021_JSLHR-20-00651
- *Broome, K., McCabe, P., Docking, K., Doble, M., & Carrigg, B. (2022). Speech development across subgroups of autistic children: A longitudinal study. *Journal of Autism and Developmental Disorders*, 1-17. https://doi.org/10.1007/s10803-022-05561-8
- Brownell, R. (2000). *Expressive One-Word Picture Vocabulary Test-Third Edition*. Academic Therapy Publications.
- *Burton, J. M., Creaghead, N. A., Silbert, N., Breit-Smith, A., Duncan, A. W., & Grether, S. M. (2020). Social communication and structural language of girls with high-functioning autism spectrum disorder. *Language, Speech, and Hearing Services in Schools*, *51*(4), 1139-1155. https://doi.org/10.1044/2020_LSHSS-20-00004
- Butler, L. K., Shen, L., Chenausky, K. V., La Valle, C., Schwartz, S., & Tager-Flusberg, H. (2023). Lexical and morphosyntactic profiles of autistic youth with minimal or low spoken language skills. *American Journal of Speech-Language Pathology*, 32(2), 733-747. https://doi.org/10.1044/2022_AJSLP-22-00098

- Calder, S. D., Brennan-Jones, C. G., Robinson, M., Whitehouse, A., & Hill, E. (2023). How we measure language skills of children at scale: A call to move beyond domain-specific tests as a proxy for language. *International Journal of Speech-Language Pathology*, 1-9. https://doi.org/10.1080/17549507.2023.2171488
- *Charman, T., Drew, A., Baird, C., & Baird, G. (2003). Measuring early language development in preschool children with autism spectrum disorder using the MacArthur Communicative Development Inventory (Infant Form). *Journal of Child Language*, 30(1), 213-236. https://doi.org/10.1017/S0305000902005482
- Charman, T., Pickles, A., Simonoff, E., Chandler, S., Loucas, T., & Baird, G. (2011). IQ in children with autism spectrum disorders: Data from the Special Needs and Autism Project (SNAP). *Psychological Medicine*, *41*(3), 619-627. https://doi.org/10.1017/S0033291710000991
- Cirnigliaro, M., Chang, T. S., Arteaga, S. A., Pérez-Cano, L., Ruzzo, E. K., Gordon, A., Bicks, L. K., Jung, J. Y., Lowe, J. K., Wall, D. P., & Geschwind, D. H. (2023). The contributions of rare inherited and polygenic risk to ASD in multiplex families. *Proceedings of the National Academy of Sciences*, *120*(31), e2215632120. https://doi.org/10.1073/pnas.2215632120
- Cochrane. (2022). A tool for assessing Risk of Bias due to Missing Evidence in a synthesis (ROB-ME). https://methods.cochrane.org/bias/resources/rob-me
- *Condouris, K., Meyer, E., & Tager-Flusberg, H. (2003). The relationship between standardized measures of language and measures of spontaneous speech in children with autism.

 *American Journal of Speech-Language Pathology, 12, 349-358.

 https://doi.org/10.1044/1058-0360(2003/080)

- Croen, L. A., Grether, J. K., Hoogstrate, J., & Selvin, S. (2002). The changing prevalence of autism in California. *Journal of Autism and Developmental Disorders*, 32(3), 207-215.
- Dodd, B., Reilly, S., Ttofari Eecen, K., & Morgan, A. T. (2018). Articulation or phonology?

 Evidence from longitudinal error data. *Clinical Linguistics & Phonetics*, *32*(11), 1027-1041. https://doi.org/10.1080/02699206.2018.1488994
- Dunn, L. M., & Dunn, L. (1981). *Peabody Picture Vocabulary Test-Revised*. American Guidance Service
- Dunn, D. M. (2019). Peabody Picture Vocabulary Test, Fifth Edition: Manual. Pearson.
- Dunn, L. M., & Dunn, D. M. (1997). *Peabody Picture Vocabulary Test-Third Edition*. American Guidance Service.
- Dunn, L. M., & Dunn, D. M. (2007). Peabody Picture Vocabulary Test-Fourth Edition. Pearson.
- *Eigsti, I. M., & Bennetto, L. (2009). Grammaticality judgments in autism: Deviance or delay.

 *Journal of Child Language, 36(5), 999-1021.
- *Eigsti, I. M., Bennetto, L., & Dadlani, M. B. (2007). Beyond pragmatics: Morphosyntactic development in autism. *Journal of Autism and Developmental Disorders*, *37*(6), 1007-1023. https://doi.org/10.1007/s10803-006-0239-2
- *Ellawadi, A. B., & Ellis Weismer, S. E. (2015). Using spoken language benchmarks to characterize the expressive language skills of young children with autism spectrum disorders. *American Journal of Speech-Language Pathology*, 24(4), 696-707. https://doi.org/10.1044/2015_AJSLP-14-0190
- Elliott, C. D. (1990). Differential Ability Scales. The Psychological Corporation.
- Elliott, C. D. (2007). Differential Ability Scales-Second Edition. Pearson.
- *Ellis Weismer, S., Gernsbacher, M. A., Stronach, S., Karasinski, C., Eernisse, E. R., Venker, C.

- E., & Sindberg, H. (2011). Lexical and grammatical skills in toddlers on the autism spectrum compared to late talking toddlers. *Journal of Autism and Developmental Disorders*, *41*(8), 1065-1075. https://doi.org/10.1007/s10803-010-1134-4
- *Ellis Weismer, S., & Kover, S. T. (2015). Preschool language variation, growth, and predictors in children on the autism spectrum. *Journal of Child Psychology and Psychiatry*, *56*(12), 1327-1337. https://doi.org/10.1111/jcpp.12406
- *Ellis Weismer, S., Lord, C., & Esler, A. (2010). Early language patterns of toddlers on the autism spectrum compared to toddlers with developmental delay. *Journal of Autism and Developmental Disorders*, 40(10), 1259-1273. https://doi.org/10.1007/s10803-010-0983-1
- Fenson, L., Dale, P., Reznick, J., Thal, D., Bates, E., Hartung, J., Pethick, S., & Reilly, J. (2007).

 The MacArthur Communicative Development Inventories: User's guide and technical manual. Paul H. Brookes.
- Fey, M. E. (1992). Articulation and phonology: Inextricable constructs in speech pathology.

 *Language, Speech, and Hearing Services in Schools, 23(3), 225-232.

 https://doi.org/10.1044/0161-1461.2303.225
- Gaeta, L., & Brydges, C. R. (2020). An examination of effect sizes and statistical power in speech, language, and hearing research. *Journal of Speech, Language, and Hearing Research*, 63(5), 1572-1580. https://doi.org/10.1044/2020_JSLHR-19-00299
- *Gagnon, D., Zeribi, A., Douard, É., Courchesne, V., Rodríguez-Herreros, B., Huguet, G., Jacquemont, S., Loum, M. A., & Mottron, L. (2021). Bayonet-shaped language development in autism with regression: a retrospective study. *Molecular Autism*, *12*(1), 1-12. https://doi.org/10.1186/s13229-021-00444-8

- Geelhand, P., Papastamou, F., Deliens, G., & Kissine, M. (2020). Narrative production in autistic adults: A systematic analysis of the microstructure, macrostructure and internal state language. *Journal of Pragmatics*, *164*, 57-81. https://doi.org/10.1016/j.pragma.2020.04.014
- *Girolamo, T., & Rice, M. L. (2022). Language impairment in autistic adolescents and young adults. *Journal of Speech, Language, and Hearing Research*, 65(9), 3518-3530. https://doi.org/doi:10.1044/2022_JSLHR-21-00517
- *Girolamo, T. M., Rice, M. L., & Warren, S. F. (2020). Assessment of language abilities in minority adolescents and young adults with autism spectrum disorder and extensive special education needs: A pilot study. *American Journal of Speech-Language Pathology*, 29(2), 804-818. https://doi.org/10.1044/2020_AJSLP-19-00036
- Girolamo, T., Shen, L., Gulick, A., Rice, M. L., & Eigsti, I. M. (2023). Studies pertaining to language impairment in autism underreport participant sociodemographics: A systematic review. *Autism*. https://doi.org/10.1177/13623613231166749
- Goldman, R., & Fristoe, M. (1986). *Goldman-Fristoe Test of Articulation*. American Guidance Service.
- Grondhuis, S. N., Lecavalier, L., Arnold, L. E., Handen, B. L., Scahill, L., McDougle, C. J., & Aman, M. G. (2018). Differences in verbal and nonverbal IQ test scores in children with autism spectrum disorder. *Research in Autism Spectrum Disorders*, 49, 47-55. https://doi.org/10.1016/j.rasd.2018.02.001
- *Haebig, E., & Sterling, A. (2017). Investigating the receptive-expressive vocabulary profile in children with idiopathic ASD and comorbid ASD and fragile X syndrome. *Journal of Autism and Developmental Disorders*, 47(2), 260-274. https://doi.org/10.1007/s10803-

016-2921-3

- *Hart, C. M., & Curtin, S. (2021). Trajectories of vocabulary development in children with autism spectrum disorder across multiple measures. *Journal of Autism and Developmental Disorders*, 1-16. https://doi.org/10.1007/s10803-021-05379-w
- *Hartley, S. L., Buckendorf, G. R., Haines, K., Hall, T. A., & Sikora, D. M. (2008). The Oral and Written Language Scales: Is it useful for older children with autism spectrum disorder? *Research in Autism Spectrum Disorders*, 2(1), 137-146. https://doi.org/10.1016/j.rasd.2007.04.003
- Hayden, D., & Square P. (1999). Verbal Motor Assessment of Children. Pearson.
- Howlin, P. (1984). The acquisition of grammatical morphemes in autistic children: A critique and replication of the findings of Bartolucci, Pierce, and Streiner, 1980. *Journal of Autism and Developmental Disorders*, *14*(2), 127-136. https://doi.org/10.1007/BF02409656
- *Huang, T., & Finestack, L. (2020). Comparing morphosyntactic profiles of children with developmental language disorder or language disorder associated with autism spectrum disorder. *American Journal of Speech-Language Pathology*, 29(2), 714-731. https://doi.org/10.1044/2019_AJSLP-19-00207
- Individuals with Disabilities Education Improvement Act, 20 U.S.C. §§ 1400 et seq. (2004).
- Interagency Autism Coordinating Committee (IACC). (2020). *IACC Strategic Plan for Autism Spectrum Disorder (ASD) 2018-2019 Update*. N. I. o. H. U.S. Department of Health and Human Services. http://iacc.hhs.gov/strategic-plan/2019/
- *Jiménez, E., Haebig, E., & Hills, T. T. (2021). Identifying areas of overlap and distinction in early lexical profiles of children with autism spectrum disorder, late talkers, and typical

- talkers. *Journal of Autism and Developmental Disorders*, , *51*(9), 3109-3125. https://doi.org/10.1007/s10803-020-04772-1
- Johnson, C. J., Beitchman, J. H., & Brownlie, E. B. (2010). Twenty-year follow-up of children with and without speech-language impairments: Family, educational, occupational, and quality of life outcomes. https://doi.org/10.1044/1058-0360(2009/08-0083)
- *Jokel, A., Armstrong, E., Gabis, L., & Segal, O. (2021). Associations and dissociations among phonological processing skills, language skills and nonverbal cognition in individuals with autism spectrum disorder. *Folia Phoniatrica et Logopaedica*, 73(3), 222-232. https://doi.org/10.1159/000505744
- *Jyotishi, M., Fein, D., & Naigles, L. (2017). Investigating the grammatical and pragmatic origins of wh-questions in children with autism spectrum disorders. *Frontiers in Psychology*, 8, 319. https://doi.org/10.3389/fpsyg.2017.00319
- Kasari, C., Brady, N., Lord, C., & Tager-Flusberg, H. (2013). Assessing the minimally verbal school-aged child with autism spectrum disorder. *Autism Research*, 6(6), 479-493. https://doi.org/10.1002/aur.1334
- *Kjelgaard, M. M., & Tager-Flusberg, H. (2001). An investigation of language impairment in autism: Implications for genetic subgroups. *Language and Cognitive Processes*, 16(2-3), 287-308. https://doi.org/10.1080/01690960042000058
- *Klusek, J., Martin, G. E., & Losh, M. (2014). A comparison of pragmatic language in boys with autism and fragile X syndrome. *Journal of Speech, Language, and Hearing Research*, 57(5), 1692-1707. https://doi.org/10.1044/2014_JSLHR-L-13-0064
- Koegel, L. K., Bryan, K. M., Su, P. L., Vaidya, M., & Camarata, S. (2020). Definitions of nonverbal and minimally verbal in research for autism: A systematic review of the

- literature. *Journal of Autism and Developmental Disorders*, *50*, 2957-2972. https://doi.org/10.1007/s10803-020-04402-w
- Korkman, M., Kirk, U., & Kemp, S. I. (1998). *NEPSY: A Developmental Neuropsychological Assessment*. Psychological Corporation.
- *Kover, S. T., & Ellis Weismer, S. (2014). Lexical characteristics of expressive vocabulary in toddlers with autism spectrum disorder. *Journal of Speech, Language, and Hearing Research*, *57*(4), 1428-1441. https://doi.org/10.1044/2014 JSLHR-L-13-0006
- *Kover, S. T., McDuffie, A. S., Hagerman, R. J., & Abbeduto, L. (2013). Receptive vocabulary in boys with autism spectrum disorder: Cross-sectional developmental trajectories.

 *Journal of Autism and Developmental Disorders, 43(11), 2696-2709.

 https://doi.org/10.1007/s10803-013-1823-x
- Kwok, E. Y., Brown, H. M., Smyth, R. E., & Cardy, J. O. (2015). Meta-analysis of receptive and expressive language skills in autism spectrum disorder. *Research in Autism Spectrum Disorders*, 9, 202-222. https://doi.org/10.1016/j.rasd.2014.10.008
- *Landa, R. J., & Goldberg, M. C. (2005). Language, social, and executive functions in high functioning autism: A continuum of performance. *Journal of Autism and Developmental Disorders*, 35(5), 557-573. https://doi.org/10.1007/s10803-005-0001-1
- *Lindgren, K. A., Folstein, S. E., Tomblin, J. B., & Tager-Flusberg, H. (2009). Language and reading abilities of children with autism spectrum disorders and specific language impairment and their first-degree relatives. *Autism Research*, 2(1), 22-38. https://doi.org/10.1002/aur.63
- Loomes, R., Hull, L., & Mandy, W. P. L. (2017). What is the male-to-female ratio in autism

- spectrum disorder? A systematic review and meta-analysis. *Journal of the American Academy of Child & Adolescent Psychiatry*, *56*(6), 466-474. https://doi.org/10.1016/j.jaac.2017.03.013
- Lord, C., Rutter, M., DiLavore, P. C., & Risi, S. (1999). *Autism Diagnostic Observation Schedule*. Western Psychological Services.
- Lord, C., Rutter, M., DiLavore, P. C., Risi, S., Gotham, K., & Bishop, S. (2012). *Autism Diagnostic Observation Schedule-2nd Ed.* Western Psychological Services.
- *Luyster, R., Lopez, K., & Lord, C. (2007). Characterizing communicative development in children referred for autism spectrum disorders using the MacArthur-Bates

 Communicative Development Inventory (CDI). *Journal of Child Language*, *34*(3), 623-654. https://doi.org/10.1017/S0305000907008094
- *Luyster, R. J., Kadlec, M. B., Carter, A., & Tager-Flusberg, H. (2008). Language assessment and development in toddlers with autism spectrum disorders. *Journal of Autism and Developmental Disorders*, *38*(8), 1426-1438. https://doi.org/10.1007/s10803-007-0510-1
- Magiati, I., Tay, X. W., & Howlin, P. (2014). Cognitive, language, social and behavioural outcomes in adults with autism spectrum disorders: a systematic review of longitudinal follow-up studies in adulthood. *Clinical Psychology Review*, *34*(1), 73-86. https://doi.org/10.1016/j.cpr.2013.11.002
- Marascuilo, L. A., & McSweeney, M. (1977). Nonparametric and distribution-free methods for the social sciences. Brooks-Cole.
- *McGregor, K. K., Berns, A. J., Owen, A. J., Michels, S. A., Duff, D., Bahnsen, A. J., & Lloyd, M. (2012). Associations between syntax and the lexicon among children with or without ASD and language impairment. *Journal of Autism and Developmental Disorders*, 42(1),

35-47.

- *Minshew, N. J., Goldstein, G., & Siegel, D. J. (1995). Speech and language in high-functioning autistic individuals. *Neuropsychology*, 9(2), 255. https://doi.org/10.1037/0894-4105.9.2.255
- *Modyanova, N., Perovic, A., & Wexler, K. (2017). Grammar Is differentially impaired in subgroups of autism spectrum disorders: Evidence from an investigation of tense marking and morphosyntax. *Frontiers in Psychology*, 8, 320. https://doi.org/10.3389/fpsyg.2017.00320
- Mullen, E. M. (1995). Mullen Scales of Early Learning. Pearson.
- Munson, J., Dawson, G., Sterling, L., Beauchaine, T., Zhou, A., Koehler, E., Lord, C., Rogers,
 S., Sigman, M., Estes, A., & Abbott, R. (2008). Evidence for latent classes of IQ in young children with autism spectrum disorder. *American Journal on Mental Retardation*, 113(6), 439-452. https://doi.org/10.1352/2008.113:439-452
- Musgrove, M. (2015, July 6). Dear colleague letter on speech and language services for students with autism spectrum disorder. U.S. Department of Education, Office for Civil Rights. https://sites.ed.gov/idea/idea-files/osep-dear-colleague-letter-on-speech-and-language-services-for-students-with-autism-spectrum-disorder/
- *Nadig, A., & Mulligan, A. (2017). Intact non-word repetition and similar error patterns in language-matched children with autism spectrum disorders: A pilot study. *Journal of Communication Disorders*, 66, 13-21. https://doi.org/10.1016/j.jcomdis.2017.03.003
- *Nevill, R., Hedley, D., Uljarević, M., Sahin, E., Zadek, J., Butter, E., & Mulick, J. A. (2019). Language profiles in young children with autism spectrum disorder: A community sample using multiple assessment instruments. *Autism*, *23*(1), 141-153.

- https://doi.org/10.1177/1362361317726245
- Newman, L., Wagner, M., Huang, T., Shaver, D., Knokey, A. M., Yu, J., Contreras, E., Ferguson, K., Greene, S., Nagle, K., & Cameto, R. (2011). Secondary school programs and performance of students with disabilities: A special topic report of findings from the National Longitudinal Transition Study-2 (NLTS2). NCSER 2012-3000. *National Center for Special Education Research*. https://files.eric.ed.gov/fulltext/ED526242.pdf
- Nitido, H., & Plante, E. (2020). Diagnosis of developmental language disorder in research studies. *Journal of Speech, Language, and Hearing Research*, 63(8), 2777-2788. https://doi.org/10.1044/2020_JSLHR-20-00091
- Norbury, C. F., Gooch, D., Wray, C., Baird, G., Charman, T., Simonoff, E., Vamvakas, G., & Pickles, A. (2016). The impact of nonverbal ability on prevalence and clinical presentation of language disorder: evidence from a population study. *Journal of Child Psychology and Psychiatry*, 57(11), 1247-1257.
- Page, M. J., McKenzie, J. E., Bossuyt, P. M., Boutron, I., Hoffmann, T. C., Mulrow, C. D.,
 Shamseer, L., Tetzlaff, J. M., Akl, E. A., Brennan, S. E., Chou, R., Glanville, J.,
 Grimshaw, J. M., Hróbjartsson, A., Lalu, M. M., Li, T., Loder, E. W., Mayo-Wilson, E.,
 McDonald, S., McGuinness, L. A., Stewart, L. A., Thomas, J., Tricco, A. C., Welch, V.
 A., & Moher, D. (2021). The PRISMA 2020 statement: An updated guideline for
 reporting systematic reviews. *PLoS Med*, 18(3), e1003583.
 https://doi.org/10.1371/journal.pmed.1003583
- *Paul, R., Chawarska, K., Cicchetti, D., & Volkmar, F. (2008). Language outcomes of toddlers with autism spectrum disorders: A two year follow-up. *Autism Research*, 1(2), 97-107. https://doi.org/10.1002/aur.12

- Pendergast, K., Dickey, S. E., Selmar, J. W., & Soder, A. L. (1984). *Photo Articulation Test*. Stoelting.
- *Perovic, A., Modyanova, N., & Wexler, K. (2013). Comparison of grammar in neurodevelopmental disorders: The case of binding in Williams syndrome and autism with and without language impairment. *Language Acquisition*, 20(2), 133-154. https://doi.org/10.1080/10489223.2013.766742
- Petersen, I. T., Bates, J. E., D'Onofrio, B. M., Coyne, C. A., Lansford, J. E., Dodge, K. A., Pettit,
 G. S., & Van Hulle, C. A. (2013). Language ability predicts the development of behavior problems in children. *Journal of Abnormal Psychology*, 122(2), 542-557.
 https://doi.org/10.1037/a0031963
- *Plesa Skwerer, D., Jordan, S. E., Brukilacchio, B. H., & Tager-Flusberg, H. (2016). Comparing methods for assessing receptive language skills in minimally verbal children and adolescents with autism spectrum disorders. *Autism*, 20(5), 591-604. https://doi.org/10.1177/136236131560014
- *Prescott, K. E., & Ellis Weismer, S. (2022). Children with ASD and communication regression: Examining pre-loss skills and later language outcomes through the preschool years. *Journal of Autism and Developmental Disorders*, *52*(5), 1956-1970. https://doi.org/10.1007/s10803-021-05098-2
- *Rapin, I., Dunn, M. A., Allen, D. A., Stevens, M. C., & Fein, D. (2009). Subtypes of language disorders in school-age children with autism. *Developmental Neuropsychology*, *34*(1), 66-84. https://doi.org/10.1080/87565640802564648
- *Reinhartsen, D., Tapia, A., Watson, L., Crais, E., Bradley, C., Fairchild, J., Herring, A., & Daniels, J. (2019). Expressive dominant versus receptive dominant language patterns in

- young children: Findings from the study to explore early development. *Journal of Autism* and *Developmental Disorders*, 49(6), 2447-2460. https://doi.org/10.1007/s10803-019-03999-x
- Rice, M., & Wexler, K. (2001). Rice Wexler Test of Early Grammatical Impairment. Hove.
- Rice, M. L. (2016). Specific language impairment, nonverbal IQ, attention-deficit/hyperactivity disorder, autism spectrum disorder, cochlear implants, bilingualism, and dialectal variants: Defining the boundaries, clarifying clinical conditions, and sorting out causes. *Journal of Speech, Language, and Hearing Research*, *59*(1), 122-132. https://doi.org/10.1044/2015_JSLHR-L-15-0255
- Rice, M. L. (2017). What causes specific language impairment?

 https://www.openaccessgovernment.org/causes-specific-language-impairment/39203/
- *Riley, E., Paynter, J., & Gilmore, L. (2019). Comparing the Mullen Scales of Early Learning and the Preschool Language Scale—Fifth Edition for young children with autism spectrum disorder. *Advances in Neurodevelopmental Disorders*, *3*(1), 29-37. https://doi.org/10.1007/s41252-018-0084-2
- *Roberts, J. A., Rice, M. L., & Tager-Flusberg, H. (2004). Tense marking in children with autism. *Applied Psycholinguistics*, 25(03), 429-448. https://doi.org/doi:10.1017/S0142716404001201
- Rosen, N. E., Lord, C., & Volkmar, F. R. (2021). The diagnosis of autism: From Kanner to DSM-III to DSM-5 and beyond. *Journal of Autism and Developmental Disorders*, *51*, 4253-4270. https://doi.org/10.1007/s10803-021-04904-1
- Roux, A. M., Shattuck P. T., Rast J. E., Rava J. A., & A., A. K. (2015). *National autism indicators report: Transition into young adulthood*. Drexel University A.J. Drexel

Autism Institute.

- Russell, G., Mandy, W., Elliott, D., White, R., Pittwood, T., & Ford, T. (2019). Selection bias on intellectual ability in autism research: A cross-sectional review and meta-analysis.

 Molecular Autism, 10(1), 1-10. https://doi.org/10.1186/s13229-019-0260-x
- Schaeffer, J., Abd El-Raziq, M., Castroviejo, E., Durrleman, S., Ferré, S., Grama, I., Hendriks,
 P., Kissine, M., Manenti, M., Marinis, T., Meir, N., Novogrodsky, R., Perovic, A.,
 Panzeri, F., Silleresi, S., Sukenik, N., Vicente, A., Zebib, R., Prévost, P., & Tuller, L.
 (2023). Language in autism: domains, profiles and co-occurring conditions. *Journal of Neural Transmission*, 130(3), 433–457. https://doi.org/10.1007/s00702-023-02592-y
- Selin, C. M., Rice, M. L., Girolamo, T. M., & Wang, C. J. (2022). Work setting effects on speech-language pathology practice: Implications for identification of children with specific language impairment. *American Journal of Speech-Language Pathology*, 31(2), 854-880. https://doi.org/10.1044/2021_AJSLP-21-00024
- Semel, E., Wiig, E. H., & Secord, W. (1987). *Clinical Evaluation of Language Fundamentals— Revised*. The Psychological Corporation.
- Semel, E., Wiig, E. H., & Secord, W. A. (2003). Clinical Evaluation of Language

 Fundamentals-Fourth Edition. Pearson.
- Semel, E. M., Wiig, E. H., & Secord, W. (1995). *Clinical Evaluation of Language Fundamentals-Third Edition*. Psychological Corporation, Harcourt Brace.
- Sherman, S. L., Kidd, S. A., Riley, C., Berry-Kravis, E., Andrews, H. F., Miller, R. M., ... & Brown, W. T. (2017). FORWARD: a registry and longitudinal clinical database to study fragile X syndrome. *Pediatrics*, *139*(Supplement_3), S183-S193. https://doi.org/10.1542/peds.2016-1159E

- Shriberg, L. D., & Mabie, H. L. (2017). Speech and motor speech assessment findings in eight complex neurodevelopmental disorders (24).

 www.waisman.wisc.edu/phonology/techreports/TREP24.PDF
- Shriberg, L. D., Lohmeier, H. L., Campbell, T. F., Dollaghan, C. A., Green, J. R., & Moore, C. A. (2009). A nonword repetition task for speakers with misarticulations: The Syllable Repetition Task (SRT). https://doi.org/10.1044/1092-4388(2009/08-0047)
- Shriberg, L. D., Paul, R., Black, L. M., & van Santen, J. P. (2011). The hypothesis of apraxia of speech in children with autism spectrum disorder. *Journal of Autism and Developmental Disorders*, 41, 405-426. https://doi.org/10.1007/s10803-010-1117-5
- Slušná, D., Rodríguez, A., Salvadó, B., Vicente, A., & Hinzen, W. (2021). Relations between language, non-verbal cognition, and conceptualization in non-or minimally verbal individuals with ASD across the lifespan. *Autism & Developmental Language Impairments*, 6, 23969415211053264. https://doi.org/10.1177/23969415211053264
- Sparrow, S. S., & Cicchetti, D. V. (1989). *The Vineland Adaptive Behavior Scales*. Allyn & Bacon.
- Sparrow, S. S., Cicchetti, D., & Balla, D. A. (2005). Vineland Adaptive Behavior Scales, Second Edition. APA PsycTests.
- Sparrow, S. S., Cicchetti, D. V., & Saulnier, C. A. (2016). Vineland Adaptive Behavior Scales,

 Third Ed. Pearson.
- *Sterling, A. (2018). Grammar in boys with idiopathic autism spectrum disorder and boys with fragile X syndrome plus autism spectrum disorder. *Journal of Speech, Language, and Hearing Research*, 61(4), 857-869. https://doi.org/10.1044/2017_JSLHR-L-17-0248
- Surís, A., Holliday, R., & North, C. S. (2016). The evolution of the classification of psychiatric

- disorders. Behavioral Sciences, 6(1), 5. https://doi.org/10.3390/bs6010005
- Tager-Flusberg, H., & Kasari, C. (2013). Minimally verbal school-aged children with autism spectrum disorder: The neglected end of the spectrum. *Autism Research*, 6(6), 468-478. https://doi.org/10.1002/aur.1329
- Thorndike, R. L., Hagen, E. P., & Sattler, J. M. (1986). Stanford-Binet Intelligence Scale, Fourth Edition. Riverside.
- *Thurm, A., Lord, C., Lee, L.-C., & Newschaffer, C. (2007). Predictors of language acquisition in preschool children with autism spectrum disorders. *Journal of Autism and Developmental Disorders*, *37*(9), 1721-1734. https://doi.org/10.1007/s10803-006-0300-1
- *Thurm, A., Manwaring, S. S., Swineford, L., & Farmer, C. (2015). Longitudinal study of symptom severity and language in minimally verbal children with autism. *Journal of Child Psychology and Psychiatry*, *56*(1), 97-104. https://doi.org/10.1111/jcpp.12285
- *Thurman, A. J., & Hoyos Alvarez, C. (2020). Language performance in preschool-aged boys with nonsyndromic autism Spectrum disorder or fragile X syndrome. *Journal of Autism and Developmental Disorders*, *50*(5), 1621-1638. https://doi.org/10.1007/s10803-019-03919-z
- Tomblin, J. B., Records, N. L., Buckwalter, P., Zhang, X., Smith, E., & O'Brien, M. (1997).

 Prevalence of specific language impairment in kindergarten children. *Journal of Speech, Language, and Hearing Research*, 40(6), 1245-1260.
- Tomblin, J. B., Records, N. L., & Zhang, X. (1996). A system for the diagnosis of specific language impairment in kindergarten children. *Journal of Speech, Language, and Hearing Research*, *39*(6), 1284-1294. https://doi.org/10.1044/jshr.3906.1284
- Veritas Health Innovation. (2021). Covidence. In https://www.covidence.org

- Viswanathan, M., Ansari, M., Berkman, N., Chang, S., Hartling, L., McPheeters, M., &
- Treadwell, J. (2012). Assessing the risk of bias of individual studies in systematic reviews of health care interventions: Methods guide for comparative effectiveness reviews

 Agency for Healthcare Research and Quality. http://www.effectivehealthcare.ahrq.gov/
- *Volden, J., Smith, I. M., Szatmari, P., Bryson, S., Fombonne, E., Mirenda, P., Roberts, W., Vaillancourt, T., Waddell, C., & Zwaigenbaum, L. (2011). Using the Preschool Language Scale, Fourth Edition to characterize language in preschoolers with autism spectrum disorders. *American Journal of Speech-Language Pathology*, 20(3), 200-208. https://doi.org/10.1044/1058-0360(2011/10-0035)
- Waizbard-Bartov, E., Fein, D., Lord, C., & Amaral, D. G. (2023). Autism severity and its relationship to disability. *Autism Research*, *16*(4), 685-696. https://doi.org/10.1002/aur.2898
- Wechsler, D. (1974). Wechsler Intelligence Scale for Children-Revised. The Psychological Corporation.
- Wechsler, D. (1981). Wechsler Adult Intelligence Scale-Revised. The Psychological Corporation.
- Wechsler, D. (1991). *The Wechsler Intelligence Scale for Children-Third Edition*. The Psychological Corporation.
- Wechsler, D. (1997). Wechsler Adult Intelligence Scale-Third Edition. The Psychological Corporation.
- Wechsler, D. (1999). Wechsler Abbreviated Scale of Intelligence. The Psychological Corporation.
- Wechsler, D. (2002). Wechsler Preschool and Primary Scale of Intelligence for Children-Third Edition. The Psychological Corporation.

- Wechsler, D. (2003). Wechsler Intelligence Scale for Children-Fourth Edition. The Psychological Corporation.
- Wechsler, D. (2014). Wechsler Intelligence Scale for Children-Fifth Edition. Pearson.
- Whitehouse, A. J., Barry, J. G., & Bishop, D. V. (2008). Further defining the language impairment of autism: is there a specific language impairment subtype? *Journal of Communication Disorders*, 41(4), 319-336.

 https://doi.org/10.1016/j.jcomdis.2008.01.002
- Wiig, E. H., Secord, W., & Semel, E. (1992). *Clinical Evaluation of Language Fundamentals- Preschool.* H. B. C. The Psychological Corporation.
- Wiig, E. H., Semel, E., & Secord, W. (2013). Clinical Evaluation of Language Fundamentals-5th Ed.
- Williams, K. T. (1997). Expressive Vocabulary Test. American Guidance Service.
- Williams, K. T. (2007). Expressive Vocabulary Test-Second Edition. Pearson.
- Williams, K. T. (2019). Expressive Vocabulary Test-Third Edition: Manual. Pearson.
- *Worth, S., & Reynolds, S. (2008). The assessment and identification of language impairment in Asperger's syndrome: A case study. *Child Language Teaching and Therapy*, 24(1), 55-71. https://doi.org/10.1177/0265659007084568
- *Woynaroski, T., Yoder, P., & Watson, L. R. (2016). Atypical cross-modal profiles and longitudinal associations between vocabulary scores in initially minimally verbal children with ASD. *Autism Research*, 9(2), 301-310. https://doi.org/10.1002/aur.1516
- Zhang, X., & Tomblin, J. B. (2000). The association of intervention receipt with speech-language profiles and social-demographic variables. *American Journal of Speech-Language Pathology*, 9(4), 345-357.

- Zimmerman, I. L., Steiner, V. G., & Pond, R. E. (2002). *Preschool Language Scale, Fourth Edition*. The Psychological Corporation.
- Zimmerman, I. L., Steiner, V. G., & Pond, R. E. (2011). *Preschool Language Scales-Fifth Edition*. Pearson.

Figure Legend

Figure 1. PRISMA flow chart of searches of databases and other sources (Page et al., 2021).

Appendix

Search Strategies

ProQuest Linguistics and Language Behavior Abstracts (LLBA):

(MAINSUBJECT.EXPLODE("Preschool Children") OR MAINSUBJECT("Elementary School Students") OR MAINSUBJECT.EXPLODE("Junior High School Students") OR MAINSUBJECT.EXPLODE("High School Students") OR MAINSUBJECT.EXPLODE("College Students") OR MAINSUBJECT.EXPLODE("Adolescents") OR MAINSUBJECT("Secondary School Students") OR MAINSUBJECT("Young Adults") OR MAINSUBJECT("Children") OR ab(child*) OR ab(preschool* or pre-school*) OR ab(toddler*) OR ab("school child" OR "schoolchild") OR ab(youngster*) OR ab(juvenil*) OR ab(kids*) OR (noft(41or) AND ab(kindergarten)) OR noft("" first grader* "" OR "" second grader* "" OR "" third grader* "" OR "" fourth grader* "" OR "" fifth grader* "" OR "" sixth grader* "" OR "" seventh grader* "" OR "" eighth grader* "") OR ab("middle school student*") OR ab("preteen*" or "pre teen*") OR ab(teen*) OR ab(high school* student* or highschool* student*) OR ab(adolescent* or adolescence*) OR ab("college student*" or "university student*") OR ab("young adult*") OR ab("young person*" or "young people*" or "young women*" or "young men*") OR ab("secondary school" OR "secondary schooling" OR "secondary schools")) AND (ab("receptive language") OR ab("expressive language") OR ab("receptive vocabulary") OR ab("expressive vocabulary") OR ab(grammatical abilities) OR noft("language impairment") OR ab(grammatical judgement) OR noft("morphosyntax") OR MAINSUBJECT.EXPLODE("Language Acquisition") OR ab("verbal behavior") OR MAINSUBJECT.EXPLODE("Language Pathology") OR ab("language development") OR MAINSUBJECT.EXPLODE("Nonverbal Communication") OR noft("language tests") OR noft("verbal language") OR ab("verbal communication")) AND (ab(ASD) OR MAINSUBJECT("Autism") OR su(autis*) OR noft(Autism Spectrum Disorders))

ProQuest PsycINFO:

(ab("receptive language") OR ab("expressive language") OR ab("receptive vocabulary") OR ab("expressive vocabulary") OR ab(grammatical abilities) OR noft("language impairment") OR ab(grammatical judgement) OR noft("morphosyntax") OR MAINSUBJECT.EXACT("Language Development") OR ab("verbal behavior") OR MAINSUBJECT.EXACT("Language Disorders") OR ab("language development") OR MAINSUBJECT.EXACT("Nonverbal Communication") OR noft("language test*") OR noft("verbal language") OR MJMAINSUBJECT.EXACT("Verbal Communication")) AND (ab(asd) OR su(autis*) OR noft(Autism Spectrum Disorders)) AND (ab(child*) OR ab(preschool* or pre-school*) OR ab(school-age* or school age*) OR ab(toddler*) OR ab("school child*" or "schoolchild*") OR ab(youngster*) OR ab(juvenil*) OR ab(kids*) OR ab(youth*) OR (ab(kindergarten*) AND noft("" first grader* "" OR "" second grader* "" OR "" third grader* "" OR "" fourth grader* "" OR "" fifth grader* "" OR "" sixth grader* "" OR "" seventh grader* "" OR "" eighth grader* "")) OR ab("middle school student*") OR ab("preteen*" or "pre teen*") OR ab(teen*) OR ab(high school* student* or highschool*

student*) OR ab(adolescent* or adolescence*) OR ab(college student* or university student*) OR ab(young person* or young people* or young women* or young men*) OR ab(("secondary school" OR "secondary schooling" OR "secondary schools")) OR su(child*) OR su(young adult*) OR su("preschool") OR su(adolescent) OR ab(("primary school" OR "primary schooling" OR "primary schools")))

PubMed:

Search: ((((ASD[Title/Abstract]) OR (("autism spectrum disorder" [MeSH Terms] OR ("autism"[All Fields] AND "spectrum"[All Fields] AND "disorder"[All Fields]) OR "autism language"[Text Word]) OR (expressive language [text word])) OR (receptive vocabulary[Text Word])) OR (expressive vocabulary [text word])) OR (grammatical abilities)) OR ("language impairment"[All Fields])) OR (grammat* judg*)) OR ("morphosyntax"[All Fields])) OR ("language development"[Title/Abstract])) OR (developmen* language disorder [text word])) OR ("Language Development Disorders" [Majr: NoExp])) OR ("Language Development" [Text Word])) OR ("Nonverbal communication"[All Fields])) OR ("Verbal Behavior"[All Fields])) OR ("Language Tests"[text word])) OR ("Language Disorders"[MeSH Terms])) OR ("verbal ("university student*"[Title/Abstract])) (Child, Preschool[Mesh])) OR ("Child"[Mesh])) OR ("child*"[TIAB])) OR (preschool*[TIAB])) OR ("school-age"[Title/Abstract] OR "school age"[Title/Abstract])) OR ("kids"[TIAB])) OR ("schoolchild*"[TIAB] or "school child" [TIAB])) OR ("youth*"[TIAB])) OR ("kindergarten*"[TIAB])) OR ("juvenil*"[TIAB])) OR ("youngster*"[TIAB])) OR ("first grader*"[TIAB] or "second grader*"[TIAB] or "third grader*"[TIAB] or "fourth grader*"[TIAB] or "fifth grader*"[TIAB] or "sixth grader*"[TIAB] or "seventh grader*"[TIAB] or "eighth grader*"[TIAB])) OR ("middle school student*"[TIAB])) OR ("pre adolescen*"[TIAB] or "pre-adolescen*"[TIAB])) OR ("preteen*"[TIAB] or "pre teen*"[TIAB])) OR ("preadolescen*"[Title/Abstract] OR "pre adolescen*"[All Fields])) OR (secondary school*[TIAB])) OR ((highschool* or high school* [TIAB]))) OR (adolescent[MeSH Terms])) OR ("adolescent*"[TIAB] or adolescence* [TIAB])) OR ("teen*"[TIAB])) OR ("Young Adult"[Mesh])) OR ("young person*"[Title/Abstract] OR "young people*"[Title/Abstract] OR "young man"[Title/Abstract] OR "young woman"[Title/Abstract] OR "young men" [Title/Abstract] OR "young women" [Title/Abstract])) OR (("college student*"[Title/Abstract]) OR ("university student*"[Title/Abstract])))

Directory of Open Access Journals (DOAJ):

autism and "receptive language"	social science; no SR
autism and "expressive language"	social science; no SR
autism and "receptive vocabulary"	social science; no SR
autism and "expressive	
vocabulary"	social science; no SR
autism and "grammatical abilities"	social science; no SR
autism and "language impairment"	social science; no SR

autism and "grammatical	
judgement"	social science; no SR
autism and "morphosyntax"	social science; no SR
autism and "language	
development"	social science; no SR
autism and "verbal behavior"	social science; no SR
autism and "language disorders"	social science; no SR
autism and "nonverbal	
communication"	social science; no SR
autism and "language test"	social science; no SR
autism and "verbal language"	social science; no SR
autism and "verbal	
communication"	social science; no SR

Supplementary Materials

Supplementary Table 1Diagnostic Information in Pre- and Post-DSM-5 Studies

Diagnostic Information in Pre- and Post-DSM-5 Studies				
Reference	DSM version	Diagnoses	Measures of Autism Traits	
DSM-5 studies				
Bal et al. (2016)	not reported	ASD	ADOS- & ADI-R: not reported	
Bal et al. (2020)	DSM-IV*	ASD: autism, PDD-NOS	ADOS: NR	
Biller & Johnson (2020)	DSM-5	ASD + "chromosomal abnormalities"	CARS & ADOS: not reported	
Broome et al. (2022)	DSM-IV-TR/DSM-5	ASD	None reported	
Broome et al. (2021)	DSM-IV-TR/DSM-5	ASD	None reported	
Burton et al. (2020)	DSM-5	ASD	ADOS-2: autism, ASD	
Girolamo & Rice (2022)	DSM-5	ASD	SRS-2 total <i>t</i> -score: 67 (8)	
Girolamo et al. (2020)	not reported	educational diagnosis of autism	None reported ASD ASD+Fragile X syndrome	
Haebig & Sterling (2017)	not reported	ASD, ASD+Fragile X syndrome	ADOS: 7.7 (1.7) 7.6 (1.4)	
Hart & Curtin (2021)	DSM-5	ASD	ADOS-G, ADOS-T, ADOS, or ADOS-2: NR	
Huang & Finestack (2020)	DSM-IV*	ASD: ASD, Asperger syndrome, PDD-NOS	CARS-2: 3 minimal, 9 mild to moderate, 3 severe	
Jiménez et al. (2021)	DSM-5*	ASD	ADOS, ADOS-2, CARS, or ADI-R: not reported	
Jokel et al. (2021)	DSM-IV/DSM-5	ASD: ASD, Asperger syndrome, PDD-NOS	None reported	
Jyotishi et al. (2017)	DSM-IV*	ASD: autistic disorder, PDD-NOS	ADOS: not reported	
Klusek et al. (2014)	not reported	ASD, ASD+Fragile X syndrome	ADOS: not reported	
Kover et al. (2014)	not reported	ASD	ADI-R & ADOS: 8 (1.6)	
Nadig & Mulligan (2017)	not reported	ASD	ADOS: not reported	
Nevill et al. (2017)	DSM-5	ASD	ADOS-2: 8.1 (1.7)	
			ADOS-2 social affect: 8.1 (1.8)	
			ADOS-2 restricted and repetitive behaviors: 7.7 (1.5)	
Plesa Skwerer et al. (2016)	not reported	autism, ASD	ADOS-2/A-ADOS total: 20.8 (5.2)	
Reinhartsen et al. (2019)	not reported	ASD ASD For its X and to see	ADI-R & ADOS social affect: 5.5 (1.4)	
Sterling (2018)	not reported	ASD, ASD+Fragile X syndrome	ASD ASD+Fragile X syndrome ADOS/ADOS-2: 7.2 (2.2) 7 (1.7)	
Thurman & Hoyos (2020) DSM-IV/DSM-IV-TR studies	not reported	ASD	ADOS-2: 6.8 (1.7)	
	DOM IV	ACD DDD NOC	ADLD 9 ADOC: got non-orted	
Anderson et al. (2007)	DSM-IV	ASD, PDD-NOS	ADI-R & ADOS: not reported	
Bennett et al. (2008)	DSM-IV	autism, Asperger syndrome	ADI: not reported	
Bennett et al. (2014)	DSM-IV-TR	ASD	ASD ASD+LI ASD+ID ADOS: 7.7 (1.7) 7.2 (1.4) 7.8 (1.7)	
Botting & Conti Ramsden (2003)	DSM-IV	autistic disorder	CARS median: 34	
Charman et al. (2003)	DSM-IV	childhood autism, atypical autism, PDD-NOS	None reported	
Condouris et al. (2003)	DSM-IV	autism	ADI-R ADOS	
` '			•	

social interaction: 21.3 (5.1) | 9.2 (2.1) communication 17.5 (3.7) | 5.5 (2.1) repetitive behaviors/interests: 6.3 (2.6) | not reported

Supplementary Table 1 (continued)

Supplementary Table 1 (continue	a)		
Eigsti & Bennetto (2009) Eigsti et al. (2007)	DSM-IV-TR DSM-IV	autistic disorder autism	ADI-R & ADOS: not reported ADI-R ADOS communication: 15.3 (4.3) 6.8 (1.5) social reciprocity: 18.3 (4.9) 10.6 (2.7) repetitive behaviors/interests: 7.8 (2.4) 1.8 (1.3)
Ellawadi & Ellis Weismer (2015)	DSM-IV	autism	ADOS: 7.5 (1.9)
Ellis Weismer & Kover (2015)	DSM-IV-TR	ASD	ADOS: 7.6 (1.9)
Ellis Weismer et al. (2010)	DSM-IV*	autism, PDD-NOS	ADI-R & ADOS: not reported
Ellis Weismer et al. (2011)	DSM-IV*	ASD	ADI-R & ADOS: not reported
Gagnon et al. (2021)	DSM-IV	autism, PDD-NOS, Asperger Disorder	ADI-R & ADOS: not reported
Hartley et al. (2008)	DSM-IV-TR	autistic disorder, PDD-NOS	ADOS-G: autism, ASD (no Asperger syndrome)
Kjelgaard & Tager-Flusberg (2001)	DSM-IV	autistic disorder	ADI-R & ADOS-G
Kover & Ellis Weismer (2014)	DSM-IV-TR	ASD	ADI-R & ADOS: 7.2 (2)
Kover et al. (2013)	not reported	ASD	ADI-R & ADOS: 8 (1.6)
Landa & Goldberg (2005)	not reported	autism	ADI-R & ADOS/ADOS-G: not reported
Lindgren et al. (2009)	not reported	autism, ASD	ADI-R & ADOS-G
Luyster et al. (2007)	DSM-IV*	autism, PDD-NOS	ADI-R & ADOS
McGregor et al. (2012)	not reported	ASD	ASD ASD+LI ADOS: 13.2 (3.9) 15 (4.2)
Minshew et al. (1995)	DSM-III-R/DSM-IV	autistic disorder	ADI-R & ADOS: not reported
Modyanova et al. (2017)	DSM-IV	ASD	ADI-R & ADOS: not reported
Paul et al. (2008)	DSM-IV*	ASD: autism, PDD-NOS	ADOS communication: 3.3 (2.2) ADOS social interaction: 6.8 (2.1)
Perovic et al. (2013)	DSM-IV	ASD	ADI-R & ADOS: not reported
Prescott & Ellis Weismer (2022)	DSM-IV-TR	ASD	ADOS/ADOS-T: 7.6 (1.9)
Riley et al. (2019)	DSM-IV	autistic disorder, Asperger syndrome, PDD-NOS	ADOS-2: 6.7 (1.3)
Roberts et al. (2004)	DSM-IV	autism	ADI-R & ADOS: not reported
Thurm et al. (2007) Thurm et al. (2015)	not reported DSM-IV-TR	autism, PDD-NOS autism	ADI-R & ADOS: not reported ADOS: social affect: 6.8 (1.3) ADOS restricted/repetitive behaviors: 8.3 (1.6)
Volden et al. (2011)	DSM-IV-TR	ASD	ADI-R & ADOS: not reported
Whitehouse et al. (2008)	DSM-IV	autism, ASD	ADOS-G; SCQ: 23 (6.7)
Worth & Reynolds (2008)	DSM-IV*	Asperger syndrome	DISCO: not reported
Woynaroski et al. (2016)	DSM-IV-TR	ASD	ADOS: not reported
DSM-III-R studies			-1
Rapin et al. (2009)	DSM-III-R	autistic disorder	WADIC: 8.2 (5.4)

Note. ADI-R = Autism Diagnostic Interview-Revised (Lord et al., 1994). ADOS/-2/-G = Autism Diagnostic Observation Schedule/-2nd ed./Generic (DiLavore et al., 1995; Lord et al., 2000, 2012). CARS/CARS-2 = Childhood Autism Rating Scale (Schopler et al., 1980, 2010). DSM-III/III-R/IV/IV-TR/5 = Diagnostic and statistical manual of mental disorders-3rd/3rd-revised/4th/4th-text revision-5th edition (American Psychiatric Association, 1980, 1987, 1994, 2000, 2013). DISCO = Diagnostic Interview for Social and Communication Disorders (Wing et al., 2002). LI = language impairment. ID = intellectual disability. PDD-NOS = pervasive developmental disorder-not otherwise specified. SRS-2 = Social Responsiveness Scale-2nd Ed. (Constantino & Gruber, 2012). WADIC = Wing Autistic Disorder Interview (Wing 1985). * = study did not report but diagnosis could be confirmed through assessment of autism traits and diagnoses in original study.

Supplementary Table 2

Language Criteria in Pre- and Post-DSM-5 Studies

Reference Language Criteria

DSM-5 studies

Bal et al. (2016) minimally verbal: ADOS: Module 1; ADI-R item 30: no functional 3-word phrases used daily; Vineland Adaptive Behavior

Scales-II expressive standard score ≤ 28; SCQ item 1: no phrases or sentences; and/or parent report: ≤ 25 words

Bal et al. (2020) language delayed: ADOS Module 1 at age 3

minimally verbal: ADOS Module 1 at age 10.5 or 19

Biller & Johnson (2020) minimally verbal: ≤ 30 words

Broome et al. (2022) Broome et al. (2021) -

Burton et al. (2020) HFA: full scale IQ ≥ 85, Vineland Adaptive Behavior Scales-II expressive language age ≥ 48 months

Girolamo & Rice (2022) LI: -1.25 SD on ≥ 2: (a) Clinical Evaluation of Language Fundamentals-5th ed. core language, (b) Syllable Repetition Task,

(c) Peabody Picture Vocabulary Test-5th ed., (c) Expressive Vocabulary Test-3rd ed., (d) Test of Early Grammatical

Impairment composite

Girolamo et al. (2020)
Haebig & Sterling (2017)
Haeti & Curtin (2024)

Hart & Curtin (2021)

Huang & Finestack (2020) LI: NVIQ ≥ 70 & Structured Photographic Expressive Language Test-3rd ed. standard score ≤ 95

Jiménez et al. (2021) inclusion: ≤ 250 words said (group matching)

Jokel et al. (2021) -

Jyotishi et al. (2017) high-verbal: Mullen Scales of Early Learning Expressive t-score ≥ -1 SD

mid-verbal: Mullen Scales of Early Learning Expressive t-score ≤ -1 SD

Klusek et al. (2014) inclusion: regular use of ≥3-word phrases

Nadig & Mulligan (2017)

Nevill et al. (2017)

Plesa Skwerer et al. (2016) minimally verbal: < 30 spoken words/phrases or no phrase speech on a daily basis

Reinhartsen et al. (2019)

Sterling (2018)

Thurman & Hoyos (2020) inclusion: NVIQ ≤ 110 (group matching)

DSM-IV/DSM-IV-TR studies

Anderson et al. (2007)

"HFA": spoke after 36 months, Test of Language Development-2nd ed. grammatical completion, grammatical understanding

scaled score $M \le -1.5$ SD and NVIQ > 68 on Leiter/70 on Stanford-Binet

Asperger syndrome: no significant early language delay

Bennett et al. (2014) Intellectual disability: full scale IQ < 70

LI: full scale IQ > 70 & -1.5 SD on ≥1: Preschool Language Scales-4th ed. (PLS-4) Receptive Language, PLS-4 Expressive

Language, Clinical Evaluation of Language Fundamentals-4th ed. Core Language

Botting & Conti Ramsden (2003)

Charman et al. (2003) Condouris et al. (2003)

Bennett et al. (2008)

LI: PIQ > 70, Expressive Vocabulary Test <10th percentile, Test for Reception of Grammar < 50th percentile

inclusion: ability to complete language testing within age level

Eigsti & Bennetto (2009) "HFA": full scale IQ, verbal IQ & Peabody Picture Vocabulary Test-3rd ed. ≥ 85

Supplementary Table 2 (continued)

Eigsti et al. (2007) inclusion: produce ≥2 words & early LI

Ellawadi & Ellis Weismer (2015) **prelinguistic**: Preschool Language Scales-4th ed. age equivalent of <15 months

first words: Preschool Language Scales-4th ed. age equivalent of 15-23 months

word combinations: Preschool Language Scales-4th ed. age equivalent of 24-35 months

sentences: Preschool Language Scales-4th ed. age equivalent of >35 months

Ellis Weismer & Kover (2015) low language: ADOS Module 1 & Preschool Language Scales-4th ed. total standard score ≤ 50

Ellis Weismer et al. (2010) Ellis Weismer et al. (2011) -

Gagnon et al. (2021) inclusion: mental age >18 months & no language regression, regression after first words, or regression after first phrases

Hartley et al. (2008) inclusion: history of language delay

Kjelgaard & Tager-Flusberg (2001) borderline LI: Peabody Picture Vocabulary Test-3rd ed. -1 to -2 SD

LI: Peabody Picture Vocabulary Test-3rd ed. standard score ≤ -2 SD

Kover & Ellis Weismer (2014)

Kover et al. (2013) - Kover et al. (2014)

Lindaron et al. (2000)

Lindgren et al. (2009) Li: early language delay, Clinical Evaluation of Language Fundamentals-3rd ed. or Comprehensive Test of Phonological

Processing Nonword Repetition Task < -1 SD, and VIQ > 50

Luyster et al. (2007)

McGregor et al. (2012)

LI: Clinical Evaluation of Language Fundamentals-4th ed. Formulated Sentences & Recalling Sentences scaled scores < 8

Minshew et al. (1995) "HFA": VIQ & FSIQ > 70, ≥ 2nd grade reading, spelling & arithmetic level

Modyanova et al. (2017) LI: < 10th percentile on ≥2: (a) Peabody Picture Vocabulary Test-3rd ed., (b) Test for Reception of Grammar-2nd ed., (c)

Kaufman Brief Intelligence Test vocabulary subtest

Paul et al. (2008) LI: not reported

Perovic et al. (2013) LI: < 10th percentile on ≥2: (a) Peabody Picture Vocabulary Test-3rd ed., (b) Test for Reception of Grammar-2nd ed., (c)

Kaufman Brief Intelligence Test vocabulary subtest

Prescott & Ellis Weismer (2022) word loss: ≥3 words

any communication skill loss

any word loss

Riley et al. (2019)

Roberts et al. (2004) **borderline LI**: Test -1 to -2 *SD* on Peabody Picture Vocabulary

LI: -2 SD on Peabody Picture Vocabulary Test

Thurm et al. (2007)

Thurm et al. (2015) minimally verbal: no speech, single words & occasional phrases

Volden et al. (2011)

Landa & Goldberg (2005) "HFA": full scale IQ > 80

Whitehouse et al. (2008) LI: <10th percentile on ≥ 2: (a) Test for Reception of Grammar, (b) Expression, Reception, and Recall of Narrative

Instrument Beach Story, (c) Test of Word Reading Efficiency sight word & phonemic decoding subtest, (d) Children's

Communication Checklist-2nd ed, (e) NEPSY nonword repetition, (f) NEPSY memory for sentences

Worth & Reynolds (2008) "HFA": not reported

Woynaroski et al. (2016) minimally verbal: Communicative Developmental Inventories words produced ≤ 20 & ≤ 5 different word roots on a 15-

minute language sample

Supplementary Table 2 (continued)
DSM-III-R Studies

mixed receptive-expressive language disorders higher order language processing disorders expressive phonology +/- grammar disorders

Rapin et al. (2009)

Note. - = criteria not applicable. ADOS = Autism Diagnostic Observation Schedule (Lord et al., 2000). ADI-R = Autism Diagnostic Interview-Revised (Rutter et al., 2003). SCQ = Social Communication Questionnaire (Rutter et al., 2003a). Vineland Adaptive Behavior Scales-II (Sparrow et al., 2005). Clinical Evaluation of Language Fundamentals-3rd/4th/5th ed. (Semel et al., 1995, 2003; Wiig et al., 2013). Peabody Picture Vocabulary Test -3rd/5th ed. (Dunn, 2019; Dunn & Dunn, 1997). Expressive Vocabulary Test-3rd ed. (Williams, 1997, 2019). Test of Early Grammatical Impairment (Rice & Wexler, 2001). Syllable Repetition Task (Shriberg et al., 2009). Structured Photographic Expressive Language Test-3rd ed. (Dawson et al., 2003). Mullen Scales of Early Learning (Mullen, 1995). Test of Language Development-2nd ed. (Newcomer & Hammill, 1988). Leiter International Performance Scales-Revised (Roid & Miller, 1996). Stanford-Binet Intelligence Scales (Roid & Miller, 2012). Test for Reception of Grammar-2nd ed. (Bishop, 1982, 2003b). Comprehensive Test of Phonological Processing (Wagner et al., 1999).

Supplementary Table 3
Cognitive Measures in Pre- and Post-DSM-5 Studies

Reference	IQ Assessment(s)	IQ Measure
DSM-5 studies		
Bal et al. (2016)	Differential Abilities Scales-2 nd ed. or Mullen Scales of Early Learning	verbal mental age: 1.4 (0.4)-2.8 (0.9) nonverbal mental age: 3 (1)-4.5 (1.6)
Bal et al. (2020)	Mullen Scales of Early Learning or Merrill-Palmer-Revised	not reported
Biller & Johnson (2020)	Mullen Scales of Early Learning	Visual Reception t-score: 20
Broome et al. (2022)	Stanford-Binet, Wechsler Intelligence Scale for Children-5 th ed, Wechsler Preschool and Primary Scale of Intelligence-3 rd ed., or Griffiths Mental Developmental Scales	NVIQ on Stanford-Binet (<i>n</i> =3): 88 (14.5) NVIQ on WISC-V (<i>n</i> =1): 86 NVIQ on WPPSI-III (<i>n</i> =3): 99 (20.7) NVDQ on Griffiths (<i>n</i> =13): 59.3 (23.4)
Broome et al. (2021)	Stanford-Binet, Wechsler Intelligence Scale for Children-5 th ed, Wechsler Preschool and Primary Scale of Intelligence-3 rd ed., or Griffiths Mental Developmental Scales	NVIQ on Stanford-Binet (n =3): 88 (14.5) NVIQ on WISC-V (n =1): 86 NVIQ on WPPSI-III (n =3): 99 (20.7) NVDQ on Griffiths (n =13): 59.3 (23.4)
Burton et al. (2020)	Kaufman Brief Intelligence Test-2 nd ed.	NVIQ, VIQ & FSIQ: 107.2 (12.5)-111.8 (7.1)
Girolamo & Rice (2022)	Raven's Progressive Matrices-2 nd ed.	NVIQ: 79.6 (15.3)
Girolamo et al. (2020)	Columbia Mental Maturity Scales	raw score: 36.4 (9.7), maturity index: 8.3 (1.5)
Haebig & Sterling (2017)	Leiter-Revised Brief	ASD ASD+Fragile X syndrome NVIQ: 71.1 (20.8) 43.8 (7.2)
Hart & Curtin (2021)		not reported
Huang & Finestack (2020)	Leiter-Revised Brief	NVIQ: 98.1 (20.2)
Jiménez et al. (2021)	Mullen Scales of Early Learning	none
Jokel et al. (2021)	Raven's Progressive Matrices	NVIQ: 56.7 (29.4)
Jyotishi et al. (2017)	Mullen Scales of Early Learning	high-verbal mid-verbal Visual Reception t-scores: 59.1 (11.5) 37.7 (17.4) Fine motor t-scores: 52.3 (18.6) 24.7 (6.7)
Klusek et al. (2014)	Leiter-Revised Brief	ASD ASD+Fragile X syndrome nonverbal mental age: 6.7 (2) 5.1 (0.6)
Nadig & Mulligan (2017)		none
Nevill et al. (2017)	Mullen Scales of Early Learning	nonverbal age equivalent: 20 months (5.4)
Plesa Skwerer et al. (2016)	Raven's Progressive Matrices	NVIQ : 62.7 (29)
Reinhartsen et al. (2019)	Mullen Scales of Early Learning	Visual Reception age equivalent: 43.4 months (16.9)
Sterling (2018)	Leiter-Revised Brief	ASD ASD+Fragile X syndrome NVIQ: 71.2 (19.9) 48.9 (8.1)
Thurman & Hoyos (2020) DSM-IV-TR studies	Differential Abilities Scales-2 nd ed.	NVIQ : 76.1 (20.6)

Anderson et al. (2007)

Supplementary Table 3 (continued)

Bennett et al. (2008) Leiter

Bennett et al. (2014) Merrill-Palmer Revised Scales of Development

Botting & Conti Ramsden (2003)

Charman et al. (2003) Leiter or Griffiths Mental Developmental Scales

Condouris et al. (2003) Differential Ability Scales

Eigsti & Bennetto (2009) Wechsler Intelligence Scale for Children-3rd ed. or

Wechsler Adult Intelligence Scales-3rd. ed.

Eigsti et al. (2007) Stanford-Binet 4 short form

Ellawadi & Ellis Weismer (2015) Bayley Infant Scales of Development-3rd ed.

Ellis Weismer & Kover (2015) Bayley Infant Scales of Development-3rd ed.

Ellis Weismer et al. (2010) Mullen Scales of Early Learning

Ellis Weismer et al. (2011) Bayley Infant Scales of Development-2nd/3rd ed.

Gagnon et al. (2021) Differential Ability Scales-2nd ed.,

Mullen Scales of Early Learning, Wechsler Adult Scale of Intelligence,

or Wechsler Intelligence Scale for Children-4th ed.

Hartley et al. (2008) Wechsler Intelligence Scale for Children-4th ed., Stanford-Binet-5th ed,

Wechsler Preschool and Primary Scale of Intelligence-3rd. ed., or

Wechsler Abbreviated Scale of Intelligence

Kover & Ellis Weismer (2014) Bayley Infant Scales of Development-3rd ed. or

Mullen Scales of Early Learning

Kover et al. (2013) Leiter-Revised Brief Kover et al. (2014) Leiter-Revised Brief

Kjelgaard & Tager-Flusberg (2001) Differential Ability Scales

Lindgren et al. (2009) Wechsler Intelligence Scales for Children-3rd ed. short form

Luyster et al. (2007) Differential Ability Scales or Mullen Scales of Early Learning

McGregor et al. (2012) Kaufman Brief Intelligence Test-2nd ed.

Minshew et al. (1995) Wechsler Intelligence Scale for Children or

Wechsler Adult Intelligence Scale-Revised

values not reported

NVIQ: 90.9 (17.5)

age 3 ASD | ASD+LI | ASD+intellectual disability

FSIQ: 95.7 (15.6) | 81.2 (8.2) | 43.8 (16)

values not reported

NVIQ: 82.3 (25.1)

NVIQ: 90 (21) **VIQ**: 83.7 (19.2) **FSIQ**: 85.3 (19)

PIQ, VIQ & FSIQ: 116 (20.1)-119 (14.1)

NVIQ: 80 (15)

Cognitive: 85.3 (10.6) **Cognitive**: 84.8 (12.1)

Nonverbal mental age: 30.8 months (3.5)

Bayley II nonverbal cognition raw: 3.5 of 11 (2.0)

Bayley III cognitive: 85.5 (10.8) **NVIQ:** 87.3 (23.4) **VIQ:** 82.3 (27.5)

PIQ/NVIQ: 86.9 (22.4)

NVIQ: 83 (20.9) **VIQ:** 76.3 (19.1)

FSIQ: 68.5 (24.4)

Bayley Cognitive: 87.2 (9.4)

Mullen Visual Reception t-score: 36.5 (12.3)

NVIQ: 75.6 (19.9) **NVIQ:** 78 (19.5)

ASD | ALI

NVIQ: 109.4 (20.4) | 91.3 (20.9) **VIQ**: 113.5 (15.5) | 85.1 (20.4) **FSIQ**: 113 (16.5) | 86.5 (19.2) **NVIQ**: 61.7 (21.8) VIQ: 34.8 (22.9)

ASD | ALI

NVIQ 113 (12.3) | ALI: 101 (12.1)

PIQ, VIQ & FSIQ: 93.2 (13.1)-94.1 (16.9)

Modyanova et al. (2017) Kaufman Brief Intelligence Test
Paul et al. (2008) Mullen Scales of Early Learning

Supplementary Table 3 (continued)

Perovic et al. (2013) Kaufman Brief Intelligence Test

Prescott & Ellis Weismer (2022) Mullen Scales of Early Learning Riley et al. (2019) Mullen Scales of Early Learning

Roberts et al. (2004) Differential Ability Scales

Thurm et al. (2007) Mullen Scales of Early Learning; or

Differential Ability Scales

Thurm et al. (2015) Mullen Scales of Early Learning

Volden et al. (2011) Merrill-Palmer Revised

Landa & Goldberg (2005) Wechsler Intelligence Scale for Children-Revised,

Wechsler Intelligence Scale for Children-3rd ed., or

Wechsler Adult Intelligence Scale-Revised

Whitehouse et al. (2008) Wechsler Abbreviated Scale of Intelligence

Worth & Reynolds (2008)

Woynaroski et al. (2016) Mullen Scales of Early Learning

DSM-III-R Studies

Rapin et al. (2009) Stanford-Binet

NVIQ ASD: 108.1 (17.8), ALI: 74.6 (22.9)

Visual Reception t-score: 44.5 (17.1)

Fine Motor t-score: 35.7 (14)

ASD | ALI

NVIQ: 108.2 (15.5) | 66.9 (22.2)

NV ratio IQ: 76.7 (14.5)

Visual Reception age equivalent: 25.6 months (10)

Fine Motor age equivalent: 25.6 months (8.4)

ASD | ASD+borderline LI | ASD+LI NVIQ: 95 (21) | 79.6 (18.7) | 71.3 (17) VIQ: 92.1 (18.6) | 74 (11) | 60.3 (10.1) FSIQ: 92.2 (18.8) | 73.7 | 62.5 (13.5) NVIQ age equivalent ratio: 0.6 (0.2) age equivalent to chronological age NVDQ: 64.6 (13.7), VDQ: 46.6 (14.3)

NV mental age: 25.3 months (11.9)

PIQ, VIQ, and NFSIQ: 104.6 (13.5)-113.5 (17.1)

NVIQ ASD: 110.3 (14.9), ALI: 100.3 (11.7)

none

overall mental age: 12.1 months (4.7)

NVIQ: 95.5 (15.7), VIQ: 82.3 (15.8)

Note. NVIQ = nonverbal IQ. NVDQ = nonverbal developmental quotient. VIQ = verbal IQ. FSIQ = full scale IQ. DAS/DAS-2 = Differential Ability Scales/DAS-2nd ed. (Elliott, 1990, 2007). Mullen Scales of Early Learning (Mullen, 1995). Merrill-Palmer Revised Scales of Development (Roid & Sampers, 2004). SB-4/5 = Stanford-Binet Intelligence Scales-4th/5th. Ed. (Roid, 2003; Thorndike et al., 1986). Wechsler Intelligence Scale for Children-5th ed. (Wechsler, 2014). Wechsler Preschool and Primary Scale of Intelligence-3rd ed. (Wechsler, 2002). Griffiths Mental Development Scale-Extended Revised (Luiz et al., 2006). Kaufman Brief Intelligence Scale/-2nd ed. (Kaufman & Kaufman, 1909, 2004). Raven's Progressive Matrices-2nd ed. (Raven et al., 1998, 2018). Columbia Mental Maturity Scale (Burgemeister et al., 1972). Leiter International Performance Scale-Revised (Roid & Miller, 1996). Bayley Scales of Infant Development-2nd/3rd ed. Cognitive Scale (Bayley, 1993, 2006).

Supplementary Table 4
Language Domains Assessed and Language Measures in Pre- and Post-DSM-5 Studies

	Tall Language Measures III File- and Fiost-DSM-5 Studies	0
Reference	Domains	Scores
DSM-5 Studies		
Bal et al. (2016)	Overall Receptive: Vineland/Vineland-II Receptive AE in months	20.4 (9.6)-32.4 (19.2)
	Overall Expressive: Vineland/Vineland-II Expressive AE in months	12 (4.8)-27.6 (6)
Bal et al. (2020)	Overall Receptive: Vineland/Vineland-II Receptive AE in months	14.1 (6.9)
	Overall Expressive: Vineland/Vineland-II I Expressive AE in months	12.7 (5.5)
Biller & Johnson (2020)	Speech : Voice Motor Production Assessment for Children global motor control, focal control	90%, 54%
	Overall Receptive: Vineland-2 Expressive v-score, Mullen Receptive t-score	15, 21
	Overall Expressive: Vineland-2 Receptive, Mullen Expressive t-score	8, 20
	Expressive Vocabulary: Communicative Developmental Inventories words produced	30
Broome et al. (2021)	Speech: First Words First Sentences Test	not reported
, ,	Overall Receptive: Preschool Language Scales-4 Auditory Comprehension	66.1 (14.9)
	Overall Expressive: Preschool Language Scales-4 Expressive Communication	65.6 (14.2)
	Receptive Vocabulary: Communicative Developmental Inventories # words understood	232.8 (156.3)
	Expressive Vocabulary: Communicative Developmental Inventories # words produced	169 (175.8)
Broome et al. (2022)	Speech: First Words First Sentences Test	not reported
,	Overall Receptive: Preschool Language Scales-4 Auditory Comprehension	72.7 (16.7)
	Overall Expressive: Preschool Language Scales-4 Expressive Communication	71.3 (14.6)
	Receptive Vocabulary: Communicative Developmental Inventories # words understood	276.6 (44.5)
	Expressive Vocabulary: Communicative Developmental Inventories # words produced	209.9 (45.2)
Burton et al. (2020)	Speech: Children's Communication Checklist-2 Speech	9.8 (2.5)
Barton of all (2020)	Overall Receptive: Clinical Evaluation of Language Fundamentals-5 Vineland-II Receptive	
	Overall Expressive: Clinical Eval. of Language Fundamentals-5 Vineland-II Expressive	10.1 (16.9) 11.7 (1.9)
	Grammar: Children's Communication Checklist-2 Syntax	9.9 (1.8)
	Semantics: Children's Communication Checklist-2 Semantics	8.1 (1.5)
Girolamo & Rice (2022)	Speech: Test of Early Grammatical Impairment Phonological Probe	100%
Sirolamo a Moc (2022)	Overall Receptive: Clinical Evaluation of Language Fundamentals-5 Receptive	59.3 (11.6)
	Overall Expressive: Clinical Evaluation of Language Fundamentals-5 Expressive	56.9 (15.2)
	Receptive Vocabulary: Peabody Picture Vocabulary Test-5	68.5 (15.1)
	Expressive Vocabulary: Expressive Vocabulary Test-3	71.8 (14.3)
	Grammar: Test of Early Grammatical Impairment expressive grammar, GJ A' composite	74.1 (21.7), 0.7 (0.3)
Girolamo et al. (2020)	Overall Receptive: Clinical Evaluation of Language Fundamentals-3 Receptive	52.8 (7.3)
Girolatrio et al. (2020)	Overall Expressive: Clinical Evaluation of Language Fundamentals-3 Expressive	53.7 (8.0)
	Grammar: Test of Early Grammatical Impairment elicited grammar composite	83.8 (18.3)
	Test of Early Grammatical Impairment GJ A' GJ A' composite	0.7 (0.3)
Hookia & Storling (2017)	rest of Early Grammatical impairment Go A Go A composite	,
Haebig & Sterling (2017)	Decentive Veschuleny Dechady Dieture Veschulen, Test 4	ASD ASD+Fragile X syndrome
	Receptive Vocabulary: Peabody Picture Vocabulary Test-4	78.5 (21) 53.5 (17.7)
Hant 9 Combin (2024)	Expressive Vocabulary: Expressive Vocabulary Test-2	81.1 (19.5) 54.6 (17)
Hart & Curtin (2021)	Receptive Vocabulary: Receptive One-Word Picture Vocabulary Test-4	not reported
	Expressive Vocabulary: Expressive One-Word Picture Vocabulary Test-4, Communicative	
Liver and Fire anticole (0000)	Developmental Inventories # words produced	00.4 (40.0)
Huang & Finestack (2020)	Overall Receptive: Test for Auditory Comprehension of Language-3	89.1 (19.2)
	Grammar: Structured Photographic Expressive Language Test-3	75.6 (13.8)

STRUCTURAL LANGUAGE	IN ASD REVIEW	1
Jiménez et al. (2021)	Expressive Vocabulary: Communicative Developmental Inventories words produced	74.9 (75.7)
Supplementary Table 4 (contin	ued)	
Jokel et al. (2021)	Overall Receptive: Clinical Evaluation of Language Fundamentals-4 Receptive	83 (23.8)
(,	Overall Expressive: Clinical Evaluation of Language Fundamentals-4 Expressive	77 (23.2)
Jyotishi et al. (2017)	σ····σ·σ·σ·σ·σ·σ·σ·σ·σ·σ·σ·σ·σ·σ·σ·σ·σ	high-verbal mid-verbal
(2011)	Overall Receptive: Mullen Receptive t-score	59.9 (13.2) 30.8 (12.8)
	Overall Expressive: Mullen Expressive t-score	58.9 (14.4) 25.6 (8.3)
	Expressive Vocabulary: Communicative Developmental Inventories # words produced	224.3 (105.1) 42.5 (39.7)
Klusek et al. (2014)		ASD ASD+Fragile X syndrome
	Receptive Vocabulary: Peabody Picture Vocabulary Test-3 AE in years	6.1 (1.2) 5.5 (1.4)
	Expressive Vocabulary: Expressive Vocabulary Test AE in years	6.1 (1.2) 5.5 (1.4)
Kover et al. (2014)	Receptive Vocabulary: Peabody Picture Vocabulary Test-4	71.2 (22.5)
110 701 01 011 (2011)	Receptive Grammar: Test for Reception of Grammar-2	66.7 (16.6)
Nadig & Mulligan (2017)	Overall Receptive: Mullen Receptive raw score	39.3 (9.3)
rtadig a Maingair (2017)	Overall Expressive: Mullen Expressive raw score	36.4 (11.7)
Nevill et al. (2017)	Overall Receptive: Preschool Language Scales-5 Mullen Vineland-II Receptive AE	12.8 (6.8) 10.1 (7.7) 11.7 (8.6)
1407111 01 (2017)	Overall Expressive: Preschool Language Scales-5 Mullen Vineland II Expressive AE	11.3 (6) 12.7 (6.7) 12.4 (7.4)
Plesa Skwerer et al. (2016)	Overall Receptive: Vineland-II Receptive	46.1 (10.8)
r loca chworor of all (2010)	Receptive Vocabulary: Peabody Picture Vocabulary Test-4	27.6 (15)
Reinhartsen et al. (2019)	Overall Receptive: Mullen Receptive AE in months	37.3 (17.9)
rtommantoon of an (2010)	Overall Expressive: Mullen Expressive AE in months	35 (16.2)
Sterling (2018)	Total Expression Mailer Expression 7 / Emmonate	ASD ASD+Fragile X syndrome
G.Gg (=0.0)	Speech: Test of Early Grammatical Impairment Phonological Probe	100%
	Receptive Vocabulary: Peabody Picture Vocabulary Test-4	74.4 (16.7) 63.7 (12.6)
	Expressive Vocabulary: Expressive Vocabulary Test-2	78.9 (17.9) 65.7 (10.4)
	Grammar: Test of Early Grammatical Impairment expressive grammar composite	85.9 (20.3) 65.6 (28.6)
Thurman & Hoyos (2020)	Overall Receptive-Expressive: Differential Ability Scales-2 verbal	69.9 (20.5)
	Receptive Vocabulary: Peabody Picture Vocabulary Test-4	73 (23)
	Expressive Vocabulary: Expressive Vocabulary Test-2	73.3 (25.2)
DSM-IV/DSM-IV-TR Studies	, , , , , ,	(-)
Anderson et al. (2007)	Overall: Differential Ability Scales, Mullen, or Wechsler Intelligence Scales for Children-III	not reported
Bennett et al. (2008)	Grammar: TOLD-2 grammatical completion & grammatical understanding	4.8 (2.3)
Bennett et al. (2014)	Overall Receptive-Expressive: Preschool Language Scales-4 /Clinical Evaluation of	ASD ALI ASD+ID
201111011101111111111111111111111111111	Language Fundamentals-4 total	100.2 (20) 87.1 (13) 63.6 (18)
Botting & Conti Ramsden (2003)	Overall Receptive-Expressive: Clinical Evaluation of Language Fundamentals	not reported
	Grammar: Test for Reception of Grammar	38 (5-50)
	Expressive Vocabulary: Expressive Vocabulary Test median percentile	5 (0-16)
Charman et al. (2003)	Receptive Vocabulary: Communicative Developmental Inventories # words understood	131 (108)
Criamian et an (2000)	Expressive Vocabulary: Communicative Developmental Inventories # words produced	38.7 (68.7)
Condouris et al. (2003)	Overall Receptive: Clinical Evaluation of Language Fundamentals-Preschool/3 Receptive	71.0 (20.4)
2 2 3 3 3 3 3 3 3 3 3 3 3 3 3 3 3 3 3 3	Overall Expressive: Clinical Evaluation of Language Fundamentals-Preschool/3 Expressive	
	Receptive Vocabulary: Peabody Picture Vocabulary Test-III	86 (19.2)
	Expressive Vocabulary: Expressive Vocabulary Test	84 (17.6)
	Grammar: Clinical Evaluation of Language Fundamentals-Preschool/3 Word/Sentence	5.5 (3)
	Structure	• •

STRUCTURAL LANGUAGE	EIN ASD REVIEW	
Eigsti & Bennetto (2009)	Receptive Vocabulary: Peabody Picture Vocabulary Test-III	116.5 (10.5)
Eigsti et al. (2007)	Receptive Vocabulary: Peabody Picture Vocabulary Test-III AE in months	43.4 (14)
Supplementary Table 4 (contin	·	, ,
Ellawadi & Ellis Weismer (2015)	Overall Receptive-Expressive: Preschool Language Scales-4	not reported
Ellis Weismer & Kover (2015)	Overall Receptive: Preschool Language Scales-4 Auditory Comprehension	81.7 (26.5)
Liiis Weisitiel & Novel (2015)	Overall Expressive: Preschool Language Scales-4 Expressive Communication	78.8 (25.9)
	Receptive Vocabulary: Peabody Picture Vocabulary Test-4	88.1 (22.1)
Ellis Weismer et al. (2010)	Overall Receptive: Mullen Receptive AE in months	11.2 (7.3)
Lilis Weisifier et al. (2010)	Vineland-2 Receptive AE in months	12.1 (6.9)
	Overall Expressive: Mullen Expressive AE in months	12.9 (6.9)
	Vineland-2 Expressive AE in months	
Ellis Weismer et al. (2011)	•	10.0 (5.9)
Ellis Weisifier et al. (2011)	Expressive Vocabulary: Communicative Developmental Inventories # words produced	108.2 (76.1)
	Expressive Grammar: Communicative Developmental Inventories grammatical complexity	19.0 (0-16)
Gagnon et al. (2021)*	Overall Receptive-Expressive: Vineland-II	not reported
	Receptive Vocabulary: Peabody Picture Vocabulary Test-4	not reported
Hartley et al. (2008)	Overall Receptive: Oral and Written Language Scales Listening Comprehension	81.2 (20.7)
	Overall Expressive: Oral and Written Language Scales Oral Expression	83.1 (23.1)
Kjelgaard & Tager-Flusberg	Speech: Goldman-Fristoe Test of Articulation	90.2 (17.0)
(2001)	Overall Receptive-Expressive: Clinical Evaluation of Language Fundamentals-P/III total	72.3 (17.7)
	Receptive Vocabulary: Peabody Picture Vocabulary Test-III	70.4 (22.7)
	Expressive Vocabulary: Expressive Vocabulary Test	69.0 (23.6)
Kover & Ellis Weismer (2014)	Expressive Vocabulary: Communicative Developmental Inventories words produced	90.8 (79.8)
Kover et al. (2013)	Receptive Vocabulary: Peabody Picture Vocabulary Test-4	68.7 (23.4)
	Expressive Vocabulary: Expressive Vocabulary Test-2	71.3 (25.3)
Volden et al. (2011)	Overall Receptive: Preschool Language Scales-4 Auditory Comprehension	67
	Overall Expressive: Preschool Language Scales-4 Expressive Communication	66
Landa & Goldberg (2005)	Grammar: Clinical Evaluation of Language Fundamentals-Revised Formulated Sentences	7.2 (2.7)
Lindgren et al. (2009)	3 3	ASD ALI
3 ()	Overall Receptive: Clinical Evaluation of Language Fundamentals-III Receptive	106.9 ['] (15.1) 76.6 (18)
	Overall Expressive: Clinical Evaluation of Language Fundamentals-III Expressive	105 (16) 72.5 (12.8)
	Receptive Vocabulary: Peabody Picture Vocabulary Test-III	111.1 (11.9) 87.5 (17.4)
Luyster et al. (2007)	Receptive Vocabulary: Communicative Developmental Inventories # words understood	116 (95.8)
,,,,,,,,,,,,,,,,,,,,,,,,,,,,,,,,,,,,,,,	Expressive Vocabulary: Communicative Developmental Inventories # words produced	51.7 (87.7)
McGregor et al. (2012)	——————————————————————————————————————	ASD ALI
, ,	Overall Receptive: Clinical Evaluation of Language Fundamentals-4 Receptive	111 (12.1) 83 (9.9)
	Overall Expressive: Clinical Evaluation of Language Fundamentals-4 Expressive	108 (11.8) 69 (13.1)
	Receptive Vocabulary: Peabody Picture Vocabulary Test-III	not reported
	Expressive Vocabulary: Expressive Vocabulary Test	not reported
Minshew et al. (1995)	Overall Receptive: Detroit Test of Learning Aptitude-2 Oral Directions	7.1 (3.6)
minorion of all (1995)	Overall Expressive: Detroit Test of Learning Aptitude-2 Word Sequences	8.4 (2.9)
Modyanova et al. (2017)	Total Expressive Botton Foot of Educating Apartage E Trotal Coquentions	ASD ALI
	Expressive Vocabulary: Kaufman Brief Intelligence Test Vocabulary	108.8 (15.2) 71.5 (18.7)
	Receptive Vocabulary: Peabody Picture Vocabulary Test-III	107 (15.8) 67.6 (16.6)
	Grammar: Test of Early Grammatical Impairment 3s+Past	90.3 (22.2) 66.6 (34.6)
	Test for Reception of Grammar-2	97.4 (12) 60.1 (8)
	roction recognition of Grammar 2	37.7 (12) 30.1 (0)

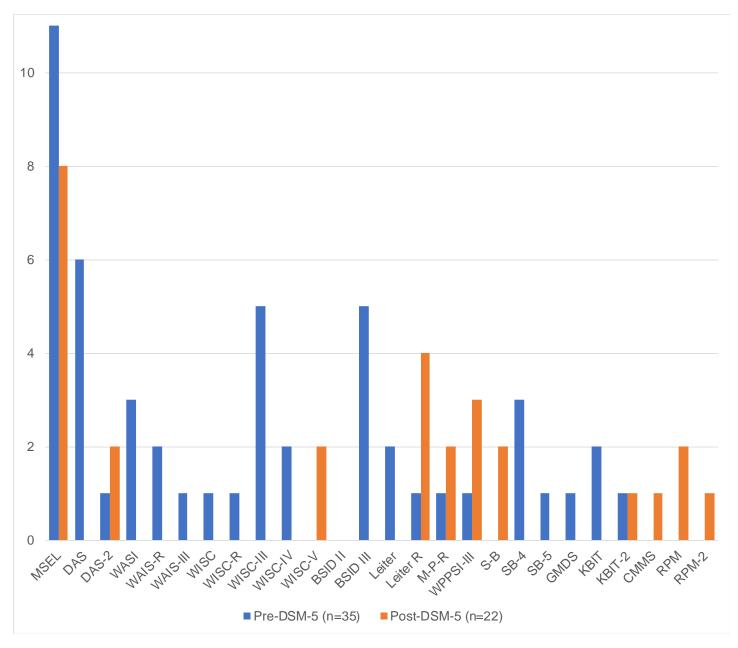
EIN ASD REVIEW	13
Overall Receptive: Mullen Expressive t-score Vineland Receptive AE in months Overall Expressive: Mullen Receptive t-score Vineland Expressive AE in months	41.1 (14.5) 37.7 (17.3) 44.4 (15.9) 33.6 (13.3)
	not reported
nued)	
	ASD ALI
	111.9 (18.2) 58.5 (19)
	111.4 (17.8) 62.3 (20.5)
Receptive Grammar: Test for Reception of Grammar-2	94.5 (12.3) 57.2 (4.7)
Overall Receptive-Expressive: Preschool Language Scales-4	not reported
Overall Receptive: Mullen Preschool Language Scales-5 Receptive AE	19.4 (10.9) 20.8 (11.4)
Overall Expressive: Mullen Preschool Language Scales-5 Expressive AE	19.9 (10.6) 23.8 (10.7)
	ASD BL ALI
Speech: Goldman-Fristoe Test of Articulation	not reported
Receptive Vocabulary: Peabody Picture Vocabulary Test	101.6 (17.1) 76.2 (5) 54.6 (8.9)
Grammar: Test of Early Grammatical Impairment 3s probe	76 (29) 61 (32) 37 (23)
Test of Early Grammatical Impairment Past probe	64 (29) 58 (29) 31 (27)
Expressive Vocabulary: Differential Abilities Scale Naming Vocabulary AE ratio	0.5 (0.3)
	0.4 (0.3)
·	18.9 (10.2)
	ASD ALÍ
Speech: NEPSY oromotor sequences	9.2 (1.8) 11.2 (2)
	93.8 (10.6) 86.3 (15)
	structural not reported
	101.8 (9.6) 85.3 (18.1)
	12
	12
	11
	8
·	6.4 (6.2)
	8 (4.2)
	115 (110)
	18 (30)
	` '
Speech: Photo Articulation Test	
	9.1 (1.1)
	6.4 (4.7)
	75.7 (17.4)
Expressive Vocabulary: Expressive One-Word Picture Vocabulary Test	98.3 (19.7)
	Overall Expressive: Mullen Receptive t-score Vineland Expressive AE in months Receptive-Expressive Vocabulary: Communicative Developmental Inventories nued) Receptive Vocabulary: Peabody Picture Vocabulary Test-III Expressive Vocabulary: Kaufman Brief Intelligence Test Vocabulary Receptive Grammar: Test for Reception of Grammar-2 Overall Receptive-Expressive: Preschool Language Scales-4 Overall Receptive: Mullen Preschool Language Scales-5 Receptive AE Overall Expressive: Mullen Preschool Language Scales-5 Expressive AE Speech: Goldman-Fristoe Test of Articulation Receptive Vocabulary: Peabody Picture Vocabulary Test Grammar: Test of Early Grammatical Impairment 3s probe

Note. AE = age equivalent. AE ratio = age equivalent / chronological age. Preschool Language Scales-4th/5th ed. (Zimmerman et al., 2002, 2011). Differential Ability Scales/-2nd ed. (Elliott, 1990, 2007). Vineland Adaptive Behavior Scales-1st/2nd ed. (Sparrow et al., 1989, 2005, 2016). Voice Motor Production Assessment for Children (Hayden & Square, 1999). Mullen Scales of Early Learning (Mullen, 1995). Macarthur Communicative Developmental Inventories (Fenson et al., 2007). First Words First Sentences Test (Gillham et al., 1997). Children's Communication Checklist/-2nd ed. (Bishop, 1998, 2003a). Clinical Evaluation of Language Fundamentals-Revised/Preschool/3rd/4th/5th Ed. (Semel et al., 1987, 1995; Wiig et al., 1992, 2013). Peabody Picture Vocabulary Test-Revised/3rd/4th Ed. (Dunn & Dunn, 1981, 1997, 2007). Test for Reception of Grammar/TROG-2nd ed./TROG-electronic (Bishop, 1982, 2003b, 2005). Expressive Vocabulary Test-1st/2nd ed. (Williams, 1997, 2007). Oral and Written Language Scales (Carrow-Woolfolk, 1995). Photo Articulation Test (Pendergast et al., 1984). Test of

Language Development (Newcomer & Hammill, 1988). Receptive One-Word Picture Vocabulary Test (Martin & Brownell, 2011b). Expressive One-Word Picture Vocabulary Test (Gardner, 1979). Test for Auditory Comprehension of Language-3rd Ed. (Carrow-Woolfolk, 1999). Structured Photographic Expressive Language Test-3rd ed. (Dawson et al., 2003). Wechsler Intelligence Scales for Children-3rd Ed. (Wechsler, 2002). Detroit Test of Learning Aptitude (Hammill, 1985). Assessment of Comprehension and Expression 6-11 (Adams et al., 2001). Goldman-Fristoe Test of Articulation (Goldman & Fristoe, 1986). Kaufman Brief Intelligence Scale/-2nd Ed. (Kaufman & Kaufman, 1990, 2004). Test of Early Grammatical Impairment (Rice & Wexler, 2001). Expression, Reception and Recall of Narrative Instrument (Bishop, 2004). NEPSY = A Developmental Neuropsychological Assessment (Korkman et al., 1998).

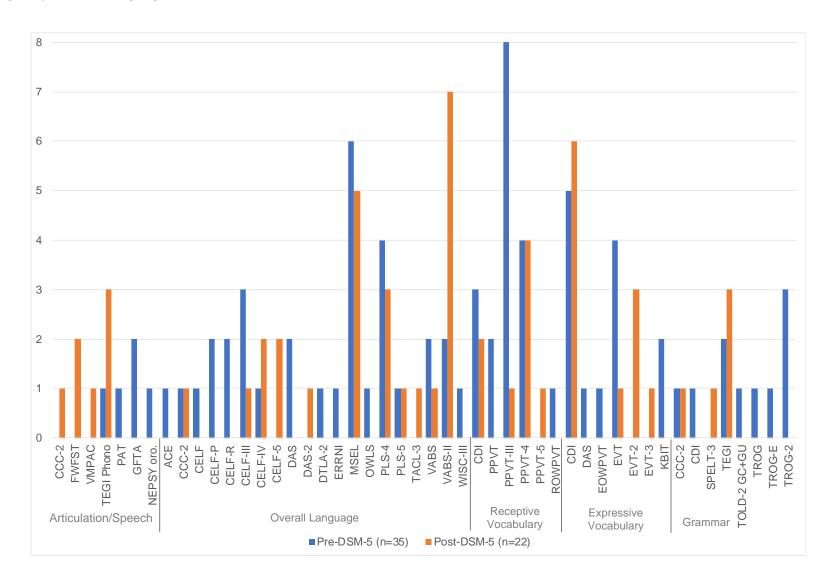
Supplementary Figure 1

Count of IQ Assessments Used in Pre-DSM-5 Studies (n=35) and Post-DSM-5 Studies (n=22)



STRUCTURAL LANGUAGE IN ASD REVIEW Supplementary Figure 2

Count of Age-Referenced Language Assessments Used in Pre-DSM-5 Studies (n=35) and Post-DSM-5 Studies (n=22)



References

Bayley, N. (1993). Bayley Scales of Infant Development-Second Edition: Manual. The Psychological Corporation.

Bayley, N. (2006). Bayley Scales of Infant Development-Third Edition: Manual. The Psychological Corporation.

Bishop, D. V. M. (2004). Expression, Reception and Recall of Narrative Instrument. Harcourt.

Burgmeister B, Blum H, Lorge I. (1972). Columbia Mental Maturity Scale. The Psychological Corporation.

Carrow-Woolfolk, E. (1995). Oral and Written Language Scales. Pearson.

Carrow-Woolfolk C. (1999) Test for Auditory Comprehension of Language-3rd. Ed. Pro-Ed.

Constantino, J. N., & Gruber, C. P. (2012). Social Responsiveness Scale-2nd ed. Western Psychological Services.

Dawson, J. I., Stout, C. E., & Eyer, J. A. (2003). Structured Photographic Expressive Language Test-3rd Ed. Janelle Publications.

Gardner, M. F. (1979). Expressive One-Word Picture Vocabulary Test. Academic Therapy Publications

Gillham, B., Boyle, J., & Smith, N. (1997). First Words First Sentences Test. Hodder Arnold.

Griffiths, R. (1986). The abilities of babies. University of London Press.

Hammill, D. D. (1985). Detroit Test of Learning Aptitude-2nd Ed. Pro-Ed.

Kaufman, A. S., & Kaufman, N. L. (1990). Manual for the Kaufman Brief Test of Intelligence. American Guidance Service.

Kaufman, A. S., & Kaufman, N. L. (2004). Kaufman Brief Intelligence Test, Second Edition. Pearson.

Leiter, R. G. (1952). Leiter International Performance Scale. Stoetling.

Levine, M. N. (1986). Arthur adaptation of the Leiter International Performance Scale: A handbook. Institute of Psychological Research.

Luiz, D., Barnard, A., Knoesen, N., Kotras, N., Horrocks, S., McAlinden, P., ... & O'Connell, R. (2006). Griffiths Mental Development Scales-Extended Revised: Two to Eight Years: Administration Manual. Hogrefe.

Martin, N. A., & Brownell, R. (2011a). *Expressive One-Word Picture Vocabulary Test (4th ed.)*. Academic Therapy Publications Assessments.

Martin, N. A., & Brownell, R. (2011b). *Receptive One-Word Picture Vocabulary Test (4th ed.)*. Academic Therapy Publications Assessments.

Newcomer, P. L., & Hammill, D. D. (1988). Test of Language Development-2nd ed. PRO-ED.

Raven, J., Raven, J. C., & Court, J. H. (1998). *Manual for Raven's Progressive Matrices and Vocabulary Scales*. Harcourt Assessment.

Raven J., Rust J., Chan F., Zhou X. (2018). Raven's 2 Progressive Matrices, Clinical Edition. Pearson.

Roid, G. H., & Miller, L. J. (1996). Leiter International Performance Scale-Revised. Stoelting.

Roid, G. H. (2003). Stanford-Binet Intelligence Scales, Fifth Edition. Riverside Publishing.

Roid, G. H., & Pomplun, M. (2012). The Stanford-Binet Intelligence Scales. The Guilford Press.

Roid, G. H., & Sampers, J. L. (2004). Merrill-Palmer-Revised Scales of Development. Stoelting Company.

Rutter, M., Bailey, A., & Lord, C. (2003a). Social Communication Questionnaire. Western Psychological Services.

Rutter, M., LeCouteur, A., & Lord, C. (2003b). The Autism Diagnostic Interview-Revised. Western Psychological Services.

Schopler, E., Reichler, R. J., DeVellis, R. F., & Daly, K. (1980). Toward objective classification of childhood autism: Childhood Autism Rating Scale (CARS). *Journal of Autism and Developmental Disorders*, 10(1), 91-103. https://doi.org/10.1007/BF02408436

- Torgesen, J. K., Wagner, R., & Rashotte, C. (1999). Test of Word Reading Efficiency. Psychological Corporation.
- Wagner, R. K., Torgesen, J. K., Rashotte, C. A., & Pearson, N. A. (1999). Comprehensive Test of Phonological Processing. Pro-Ed.
- Wing, L. (1985). Autistic Disorder Interview. MRC Social Psychiatry Unit, Institute of Psychiatry.
- Wing, L., Leekam, S. R., Libby, S. J., Gould, J., & Larcombe, M. (2002). The diagnostic
 - interview for social and communication disorders: Background, inter-rater reliability and clinical use. *Journal of Child Psychology and Psychiatry*, 43(3), 307-325. https://doi.org/10.1111/1469-7610.00023